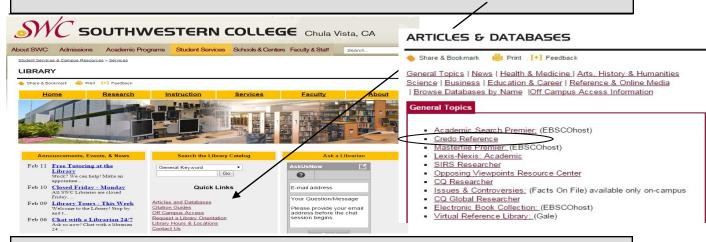


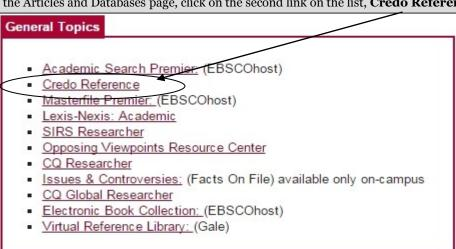
## Credo Reference

## A visual guide

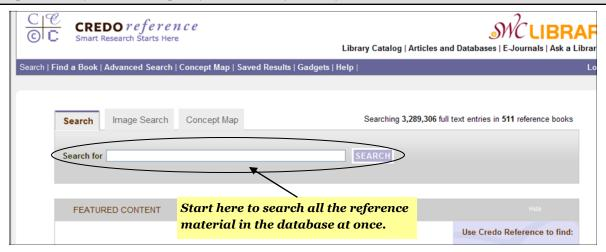
Step 1: From the Library's homepage (www.swccd.edu/librarydatabases) click on the Articles and Databases

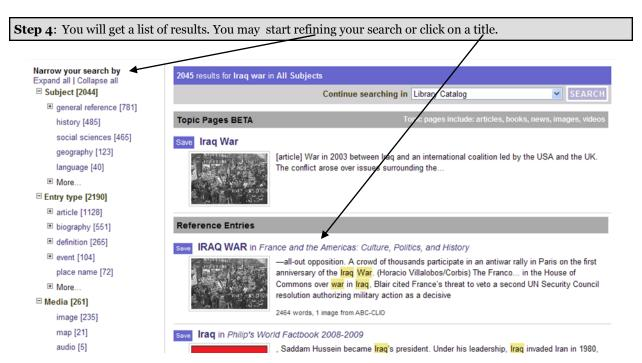


Step 2: From the Articles and Databases page, click on the second link on the list, Credo Reference.

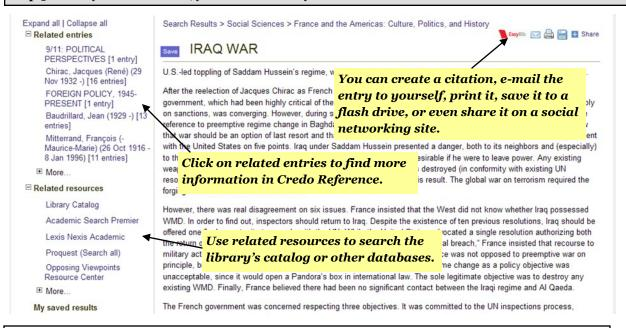


## **Step 3:** Unless you are off-campus\*, you will be ready to start your research:





**Step 5**: When you click on a title, you will see the entry and a list of related entries for further research:



\*OFF CAMPUS ACCESS: When you access Credo Reference or any other the e-resources from off campus, you will be prompted for your WebAdvisor User ID and birthdate by the SWC off campus access system.

## **HELPFUL HINTS:**

- Use quotation marks to search for phrases ("global warming")
- Use truncation symbol (\*) to search for all words starting with any root (manufactur\* will search for manufacturer, manufacturing, manufactured)