

Prepared for:



Prepared by:

Casamar Group, LLC.

23335 Alamos Lane Newhall, CA 91321 Phone: (661) 254-2373 Fax (661) 253-0549

#### COMMUNITY BENEFITS AGREEMENT (CBA) COMPLIANCE REPORT

TABLE OF CONTENTS

1.	Introdu	uction	1
2.	CBA G	Goals: Local Hire – Employment of District Residents	2
	2.1	Local Hire/Employment of District Residents  Results for ACTIVE PROJECTS  Results COMBINED PROJECTS / SUMMARY TO-DATE  Results COMPARISION FROM LAST QUARTER  Worker Utilization per Bid Package/Contract  Table 1.1: Wellpage Agustics 1.8.2 Workforce Utilization Summary	2 4 4
	2.2	<ul> <li>Table 1.1: Wellness Aquatics 1&amp;2 Workforce Utilization Summary</li> <li>Table 1.2: National City-Higher Education Complex</li> <li>Outreach / Contracting with Small &amp; Local Business Enterprises</li> <li>Outreach Program</li> <li>Small/Local/Emerging Business Utilization in Prop R Contracts</li> </ul>	5 6 7
3.	Apprer	nticeship Utilization / Training & Employment of District Residents	11
4.	Prevai	ling Wage / Labor Compliance	13
ΕX	HIBIT 3	2: Workforce Utilization Reports (per Project) 3: Apprenticeship Utilization Ratio Reports (per Project) 4: Compliance / Document Tracking Logs (per Project)	

#### Introduction

Effective December 12, 2013, the Southwestern Community College District (District) passed the Community Benefits Agreement (CBA) for construction and major rehabilitation projects funded by Proposition R. It is the explicit understanding and intention of the Parties to the CBA to use opportunities provided by the extensive amount of Project work to identify and promote the interest and involvement of District residents in the construction industry, such as assisting residents in entering the construction trades and through utilization of the apprenticeship programs, providing training opportunities for those residents and other individuals wishing to pursue a career in construction. Furthermore, the Parties to the CBA also understand that the District seeks to place a strong emphasis on the utilization of local small business enterprises on the Project work, whereby each Party shall employ demonstrable efforts to encourage utilization in an effort to achieve such goals.

Casamar Group LLC. entered into a contract with the District to monitor and enforce contractor's compliance with the State prevailing wage and Community Benefits Agreement (CBA) requirements. As an extension to the Southwestern Bond Program Management Team, Casamar Group, LLC. has prepared this quarterly compliance report based upon the CBA-applicable project contractor's meeting the contract's CBA established goals and requirements for all projects that have been subject to the CBA to-date.

### 2

#### **CBA Goals**

#### 2.1 LOCAL HIRE GOAL – EMPLOYMENT OF DISTRICT RESIDENTS (CBA §5.5)

In recognition of the Southwestern College's mission to serve the community, the Unions and contractors have agreed, by virtue of having executed the Letter of Assent and/or being signatory to the CBA, that District residents shall be *first* referred for any work associated with journeyperson, apprentice, or other positions for utilization on SWC construction project work.

#### **CBA GOAL:**

- IT IS THE PARTIES GOAL THAT NINETY (90%) PERCENT OF THE POSITIONS FOR PROJECT WORK FOR A PARTICULAR CONTRACTOR (INCLUDING THE CONTRACTOR'S "CORE EMPLOYEES") BY CRAFT, HAVE BEEN FILLED WITH RESIDENTS OF SAN DIEGO COUNTY
- OF THE 90%, THIRTY-FIVE (35%) PERCENT SHOULD BE RESIDENTS WITHIN THE DISTRICT (DETERMINED BY COUNTY AND DISTRICT ZIP CODES)

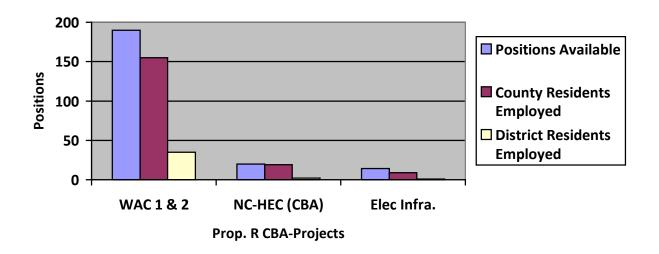
In effort to meet the local hire initiative, the Program Management Team and its Project Labor Coordinator work with the Unions and contractors to ensure local District and County residents are utilized upon construction project work. In turn, contractors have evidenced cooperation by utilizing and requesting the dispatch of local residents onto District projects.

Based on the District project contractor's submittal of certified payroll records, the number of local residents working on District projects has been assessed for all work on each Project subject to the requirements contained in the CBA. Below is a summarized version of the "Workforce Utilization Analysis" worksheets for the CBA-applicable Projects. Workforce utilization statistical data for each specific sub-contractor may be found in EXHIBIT 2 (attached herein) to evidence which contractors contributed to meeting the CBA local residency utilization goal.

#### RESULTS: ACTIVE PROJECTS

	Positions	Positions	% of Positions	Positions	% of Positions
Completed Projects	Available	County Residents	County Residents	District Residents	District Residents
Wellness Aquatics Increment 1 & 2 (GC: Balfour Beatty)	190	155	82%	35	23%
National City Higher Education Center (GC: Sundt)	20	19	95%	2	11%
Electrical Infrastructure (GC: Southern Contracting)	14	9	64%	1	20%
	90%		35%		

### LOCAL RESIDENT EMPLOYMENT ON PROP. R CBA PROJECTS



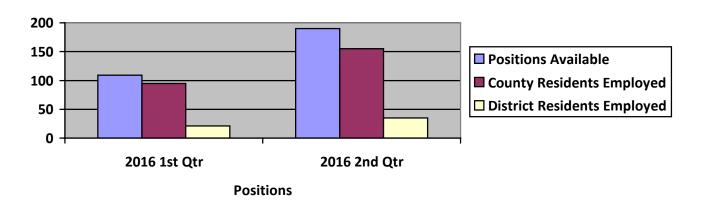
#### **RESULTS: COMBINED SUMMARY TO-DATE**

Projects	Positions Available	Positions County Residents	% of Positions  County Residents	Positions District Residents	% of Positions  District Residents
Wellness Aquatics Increment 1&2 (GC: Balfour Beatty)	190	155	82%	35	23%
NC-HEC (GC: Sundt)	20	19	95%	2	11%
Electrical Infrastructure (GC: Southern Contracting)	14	9	64%	1	11%
MS4 Pipe Loop Extension & Landscape [COMPLETED] (GC: Peltzer Plumbing)	97	79	81%	18	23%
Blue Light [COMPLETED] (GC: Steiny)	68	59	87%	17	29%
Wireless Upgrade [COMPLETED] (GC: Chula Vista Electric)	24	23	96%	5	22%
COMBINED SUMMARY TO-DATE:	413	344	83%	78	23%

#### RESULTS: COMPARISION FROM LAST QUARTER (ACTIVE PROJECTS, BOTH QTRS)

Projects	Positions Available	Positions County Residents	% of Positions County Residents	Positions District Residents	% of Positions District Residents
Wellness Aquatics Increment 1 (Balfour Beatty) 2016 2nd Qtr Data	<b>Q2: 2016</b> 190	<b>Q2: 2016</b> 155	<b>Q2: 2016</b> 82%	<b>Q2: 2016</b> 35	<b>Q2: 2016</b> 23%
Wellness Aquatics Increment 1 (Balfour Beatty) 2016 1st Qtr Data	<b>Q1: 2016</b> 109	<b>Q1: 2016</b> 95	<b>Q1: 2016</b> 87%	<b>Q1: 2016</b> 21	<b>Q1: 2016</b> 22%
COMPARISON RESULTS:	Increased Positions: 81	Increased Positions to County Residents: 60	DECREASE in % of Positions provided to County Residents by: 5%	Increased Positions to District Residents: 14	Increase in % of Positions provided to District Residents by: 1%

#### **WELLNESS AQUATICS EMPLOYMENT 2016 1st & 2nd QUARTERS**



#### WORKER UTILIZATION DATA PER BID PACKAGE/CONTRACT

Attached herein as "Exhibit 2" are the "Workforce Utilization Reports" for each of the active projects in construction subject to the CBA requirements during the 2<sup>nd</sup> quarter of 2016. Exhibit 2 will illustrate which contractors contributed to meeting the CBA local resident employment goal.

Tables 1.1 through 1.3 (below) are excerpts of the *Workforce Utilization Report's* sub-total data figures, which demonstrates how each of the bid package/contracts fared against each other. *NOTE: Not all CPRs for the final weeks of May/June 2016 have been submitted by the contractors, thus the worker data is unavailable at the time this report was generated.* 

Table 1.1
WELLNESS AQUATICS INCREMENT (WAC) 1 & 2

Sub-Total of Worker Utilization Data for each Bid Package/Contract (Lowest Performing Contracts Highlighted in Red)

Bid Package/ Contract	# OF WE CPRS SUB VS. WEEK UPO CONSTRU STAF (Cumulativ	MITTED (S DUE N ICTION RT	TOTAL NUMBER OF EMPLOYEES (POSITIONS) WORKING	TOTAL NUMBER OF LOCAL-TO- COUNTY (RESIDENT) WORKERS THIS MONTH	% of LOCAL-TO- COUNTY WORKERS FILLING POSITIONS THIS MONTH	TOTAL NUMBER OF LOCAL-TO- SWC DISTRICT WORKERS THIS MONTH	% of LOCAL-TO- SWC DISTRICT WORKERS FILLING POSITIONS THIS MONTH
WAC 1 Earthwork	<i>30</i> :	32	44	42	95%	8	19%
WAC 1 UG Electrical	<i>45</i> :	48	18	17	94%	4	24%
WAC 1 Setup (Fence)	<i>30</i> :	31	11	11	100%	3	27%
WAC 1 UG Wet Utilities	41 :	41	16	15	94%	3	20%
WAC 1&2 Concrete	<i>76</i> :	79	80	54	68%	13	24%
WAC 2 Aggregate Piers	21 :	21	20	15	75%	3	20%
WAC 2 Electrical	3 :	9	1	1	100%	1	100%
Cumulative Totals from 9/2015 – 5/2016:	246 :	261	190	155	82%	32	23%

## Table 1.2 NATIONAL CITY - HIGHER EDUCATION CENTER

Sub-Total of Worker Utilization Data for each Bid Package/Contract (Lowest Performing Contracts Highlighted in Red)

Bid Package/ Contract	CPRS VS. VI CONS	SUB VEEK UPO STRU STAF ulativ	ICTION	TOTAL NUMBER OF EMPLOYEES (POSITIONS) WORKING	TOTAL NUMBER OF LOCAL-TO- COUNTY (RESIDENT) WORKERS THIS MONTH	% of LOCAL-TO- COUNTY WORKERS FILLING POSITIONS THIS MONTH	TOTAL NUMBER OF LOCAL-TO- SWC DISTRICT WORKERS THIS MONTH	% of LOCAL-TO- SWC DISTRICT WORKERS FILLING POSITIONS THIS MONTH
BP05 _ Site Utilities	6	:	8	1	0	0%	0	0%
BP07 _ Landscape	0	:	2	0	0	0%	0	0%
BP19_Mtl Stds, DW, Ins	6	:	6	7	7	100%	0	0%
BP26 _ Plumbing	10	:	10	4	4	100%	0	0%
BP27_HVAC	2	:	11	1	1	100%	0	0%
BP28_ Electrical	22	:	26	7	7	100%	2	29%
Cumulative Totals from 3/2016 – 5/2016:	46	:	63	20	19	95%	2	11%

#### 2.2 OUTREACH & CONTRACTING TO SMALL / LOCAL BUSINESS ENTERPRISES

On November 4, 2008, by majority election of the Districts' registered voters, \$389,000,000 in general obligation bonds (Proposition R) were authorized to be issued and sold for the benefit of constructing, reconstructing and/or rehabilitating District facilities. The majority of Prop. R projects are being carried out by a Board-approved "Community Benefits Agreement" that delineates provisions for providing contracting opportunities for the local and small business community. Furthermore, the District has a compelling interest to ensure that the goods and services that it buys are of high quality and competitively priced and that public funds are spent in ways that support the development and growth of Small, Local and Emerging Business Enterprises (e.g. Disadvantaged, Minority, Women-owned, Disabled Veteran-owned), hereafter referred to as "S/L/Es."

To this end, the Program Management Team has implemented a *Business Outreach Plan* that includes specific strategies designed to encourage the involvement of S/L/E contractors and vendors in every aspect of the execution of the District's Bond Construction Program. Benefits of the Business Outreach Program include:

- Improved social and economic viability of S/L/Es by the creation of opportunities in their communities;
- Expansion of the contractor base; and,
- Increased number of viable firms to compete for SWCCD contracts.

#### The Business Outreach Program objectives are to:

- Ensure that SWCCD provides S/L/Es with equal access to the SWCCD Bond Construction Program contracts and subcontracts;
- Aggressively pursue outreach efforts to locate S/L/Es and provide them with the necessary assistance to compete in the SWCCD Bond Construction Program contracting programs; and,
- Report to SWCCD on the participation of S/L/Es in the SWCCD Bond Construction Program.

#### **DEFINITIONS**

Local Business is one whose business address zip code is included within the SWCCD bond voting/taxable precinct zip code parameters. These precinct zip code boundaries include:

SWCCD	91902	91908	91909	91910	91911	91912	91913	91914
Zip	91915	91932	91933	91947	91950	91951	92135	92143
Codes	92153	92154	92155	92173	92178			
				•			•	
SD	91901	91903	91905	91906	91916	91917	91921	91931
County	91934	91935	91941	91942	91943	91944	91945	91946
Zip	91948	91962	91963	91976	91977	91978	91979	91980
Codes	91987	92003	92004	92007	92008	92009	92010	92011
	92013	92014	92018	92019	92020	92021	92022	92023
	92024	92025	92026	92027	92028	92029	92030	92033

92036	92037	92038	92039	92040	92046	92049	92051
92052	92054	92055	92056	92057	92058	92059	92060
92061	92064	92065	92066	92067	92068	92069	92070
92071	92072	92074	92075	92078	92079	92081	92082
92083	92084	92085	92086	92088	92090	92091	92092
92093	92096	92101	92102	92103	92104	92105	92106
92107	92108	92109	92110	92111	92112	92113	92114
92115	92116	92117	92119	92120	92121	92122	92123
92124	92126	92127	92128	92129	92130	92131	92132
92134	92136	92137	92138	92139	92140	92141	92142
92145	92147	92149	92150	92152	92158	92159	92160
92161	92162	92163	92164	92165	92166	92167	92168
92169	92170	92171	92172	92174	92175	92176	92177
92179	92182	92184	92186	92187	92190	92191	92192
92193	92194	92195	92196	92197	92198	92199	

**Small Business**, as defined by the U.S. Small Business Administration\*, is one whose annual gross sales do not exceed the amounts below:

- Construction of Buildings: Under \$36.5 million
- Specialty Trade Contractors: Under \$15 million
- Professional Services:
  - o Architectural Services: Under \$7.5 million
  - Engineering Services: Under \$15 million
  - Surveying & Mapping: Under \$15 million
  - o Environmental Consulting: Under \$15 million
  - o Landscape Architecture: Under \$7.5 million
  - Building Inspection Services: Under \$7.5 million

#### S/L/E PROGRAM OUTREACH

Outreach to encourage and recruit firms to participate in the Contractor Outreach Program has taken many forms. Marketing and outreach activities have included, but have not limited to:

- Collaboration with local Unions to outreach to their base of signatory contractors during the solicitation of bid process;
- Conducting and facilitating workshops/seminars for local contractors and vendors/suppliers interested in working on District projects; Workshops/seminars have informed participants of program requirements and contracting opportunities. Information such as project descriptions, work schedules, crafts/trades to be used, procurement activities, and any other information identifying opportunities were made available to the participants;
- Utilization of a network of contacts that include business and trade organizations, local chambers of commerce, prime contractors, resource providers, Business Development Centers, trade fairs, and workshops in order to recruit S/L/Es. The organizations contacted were provided with schedules, project descriptions, Outreach Program contact

<sup>\*</sup> U.S. SBA Small Business Size Standards, effective 2/26/2016

information, and other descriptive information to ensure their members are fully aware of the Districts contracting and procurement activities within the Bond Construction Program;

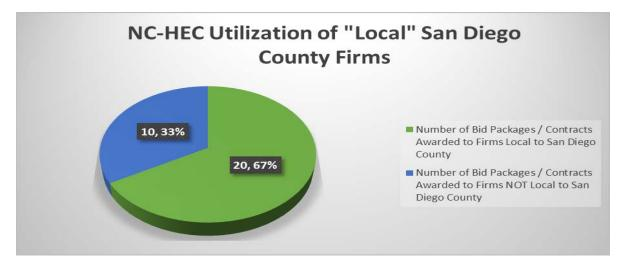
- Business listings were solicited from public agencies that have certified local firms as DVBEs, Minority Business Enterprises, Women-owned Business Enterprises, or Disadvantaged Business Enterprises for the purposes of isolating S/L/Es and placing them into the Contractor Outreach Database for outreach activities.
- Holding workshops and community forums catered to Local, Small, and Disabled-Veteran-Owned Business;

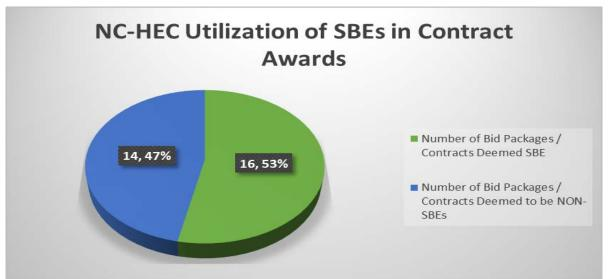
#### S/L/E BUSINESS UTILIZATION IN PROP. R CONTRACTS

Below is a summary of the participation of firms (contractors, vendors, suppliers, professional consultants) on Proposition R contracts that are deemed either a small business, local business, or emerging business (women-owned, minority-owned, disabled veteran-owned) enterprises.

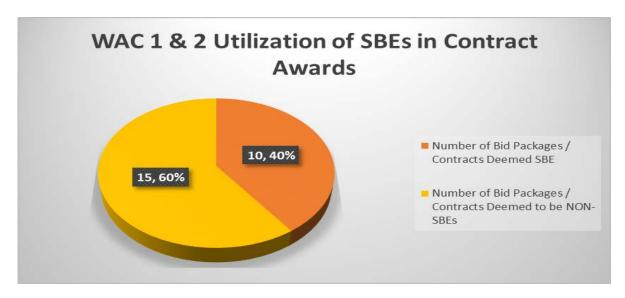
Projects	TOTAL Bid Packages / Contracts Subject to the CBA (SBE Hiring Goal)	Number of Bid Packages / Contracts Deemed SBE	% of Bid Packages / Contracts Deemed to be <u>SBE</u> s	Number of Bid Packages / Contracts Awarded to Firms Local to San Diego County	% of Bid Packages / Contracts Awarded to Firms Local to San Diego County	Number of Bid Packages / Contracts Awarded to Firms Deemed Local & SBE	% of Bid Packages / Contracts Awarded to Firms Deemed Local & SBE
Wellness Aquatics Increment 1&2 (Balfour Beatty)	25	10	40%	18	72%	8	32%
NC-HEC (Sundt)	30	16	53%	20	67%	11	37%
Electrical Infrastructure	1	1	100%	1	100%	0	100%
COMBINED SUMMARY (All Projects)	56	27	48%	39	70%	19	34%

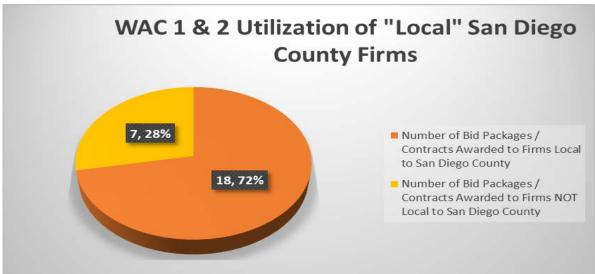
NOTE: In the following charts, the data figures represented inside the pie pieces represent first, **the quantity** (i.e. number of firms) then (separated by a comma) **the percentage of all of the firms**.













## 3

## APPRENTICESHIP UTILIZATION /TRAINING & EMPLOYMENT OF DISTRICT RESIDENTS (CBA §16.1)

In recognition of the Southwestern College's mission to maintain continuing support of the programs designed to develop an adequate number of competent workers in the construction industry, the obligation to capitalize on the availability of the local work force in the area served by the District, and the opportunities to provide continuing work under the construction program funded by Proposition R. To these ends, the District, the CBA's Project Labor Coordinator, other District consultants, the contractors and the Unions signatory to the CBA, will work cooperatively to identify or establish and maintain effective programs and procedures for persons interested in entry into apprenticeship training programs.

#### **CBA GOALS:**

- The Unions agree to cooperate with the Contractor in furnishing apprentices as requested up to the maximum percentage. The apprentice ratio for each craft shall be in compliance, at minimum, with the applicable provisions of Labor Code 1777.5 (20% of total journeyman (straight-time) hours per craft, unless exemption is granted)
- Train and employ District residents as it relates to apprenticeship training / utilization

Exhibit 3, attached herein, represents the hours and percentages of apprentices that have been utilized on District CBA Project work to-date. Below is a summary of the contractor's compliance with minimum State apprenticeship utilization ratios to-date; any contractors who are currently not meeting the State's minimum 20% ratio have been advised by the CBA's Project Labor Coordinator of their apprenticeship obligations to be met prior to their completion of project work.

PROJECT	BID PACKAGE #	CONTRACTOR	APPRENTICEABLE CRAFT	JOURNEYMAN'S STRAIGHT-TIME HOURS	APPRENTICE HOURS (COMPLIANCE STATUS)
Wellness Aquatics Inc 1	02-1 Site Setup	Alcorn Fence	Operating Engineers & Laborers	N/A: Exempt up to 5 & 4 bodies p/day, respectively	N/A (Complaint)
Wellness Aquatics Inc 1	03-1 Earthwork	FJ Willert	Operating Engineers & Laborers	N/A: Exempt up to 5 & 4 bodies p/day, respectively	N/A (Complaint)
Wellness Aquatics Inc 1 & 2	04-1 Concrete	Minegar	Carpenter	1801.5	761 (Complaint)
Wellness Aquatics Inc 1 & 2	04-1 Concrete	FJ Willert	Operating Engineers & Laborers	N/A: Exempt up to 5 & 4 bodies p/day, respectively	N/A (Complaint)
Wellness Aquatics Inc 1 & 2	04-1 Concrete	Pacific Steel Group	Ironworkers	268	40 (Not Currently Meeting Minimum State Ratio)
Wellness Aquatics Inc 1 & 2	04-1 Concrete	D&D Concrete	Cement Masons	72	24 (Complaint)
Wellness Aquatics Inc 1 & 2	04-1 Concrete	D&D Concrete	Laborers	N/A: Exempt up to 4 bodies p/day	N/A (Complaint)
Wellness Aquatics	04-1 Concrete	Conco Pumping	Operating Engineers	N/A: Exempt up to	N/A

Inc 1 & 2				5 bodies p/day	(Complaint)
Wellness Aquatics	04-1 Concrete	Marco Crane	Operating Engineers	N/A: Exempt up to	N/A
Inc 1 & 2				5 bodies p/day	(Complaint)
Wellness Aquatics Inc 1 & 2	04-1 Concrete	Marco Crane	Ironworkers	24	0 (Not Currently Meeting Min. Ratio)
Wellness Aquatics Inc 1	05-1 UG Wet Utilities	Interpipe	Operating Engineers	N/A: Exempt up to 5 bodies p/day	N/A (Complaint)
Wellness Aquatics Inc 1	05-1 UG Wet Utilities	Interpipe	Plumbers	1786	1046 (Complaint)
Wellness Aquatics Inc 1	05-1 UG Wet Utilities	FJ Willert	Operating Engineers	N/A: Exempt up to 5 bodies p/day	N/A (Complaint)
Wellness Aquatics Inc 1	05-1 UG Wet Utilities	Old Castle	Laborers	N/A: Exempt up to 4 bodies p/day	N/A (Complaint)
Wellness Aquatics Inc 1	05-1 UG Wet Utilities	Bob's Crane	Operating Engineers	N/A: Exempt up to 5 bodies p/day	N/A (Complaint)
Wellness Aquatics Inc 1	07-1 UG Electrical	Neal Electric	Electricians	339	36 (Not Currently Meeting Min. Ratio)
Wellness Aquatics Inc 1	07-1 UG Electrical	Select Electric	Electricians	118	0 DAS-142s on file; (Complaint)
Wellness Aquatics Inc 2	08-2 Aggregate Stone Piers	Hayward Baker	Operating Engineers & Laborers	N/A: Exempt up to 5 & 4 bodies p/day, respectively	N/A (Complaint)
Wellness Aquatics Inc 2	08-2 Aggregate Stone Piers	FJ Willert	Operating Engineers & Laborers	N/A: Exempt up to 5 & 4 bodies p/day, respectively	N/A (Complaint)
Wellness Aquatics Inc 2	25-2 Electrical	Kendrick Excavation	Operating Engineers	N/A: Exempt up to 5 bodies p/day	N/A (Complaint)
NC-HEC	05 Site Utilities	Bali	Operating Engineers	N/A: Exempt up to 5 bodies p/day	N/A (Complaint)
NC-HEC	19 Metal Studs, Drywall, Insulation	Johnson Finch McClure	Carpenters	436	24 (Not Currently Meeting Min. Ratio)
NC-HEC	26 Plumbing	Advance Plumbing	Plumber	30	11 (Complaint)
NC-HEC	27 HVAC	Farwest Insulation	Asbestos Heat & Frost Insulator	32	0 (Not Currently Meeting Min. Ratio)
NC-HEC	28 Electrical	World Bridge	Electrician	51	0 (Not Currently Meeting Min. Ratio)
NC-HEC	28 Electrical	Baker Electric	Electrician	320	0 (Not Currently Meeting Min. Ratio)
NC-HEC	28 Electrical	Pyro Comm	Electrician	10	11 (Complaint)
Electrical Infrastructure	N/A	Southern Contracting Co	Electrician	1197.5	323 (Complaint)

### 4

#### PREVAILING WAGE / LABOR COMPLIANCE

Pursuant to California Labor Code 1771 all workers employed on public works projects shall be paid a prevailing wage determined by the California Department of Industrial Relations (DIR). As an extension to the SWC Bond Program Management Team, Casamar Group LLC provides support services for the monitoring and enforcement of contractor's compliance with the prevailing wage laws of the State of California for work on Prop. R projects.

Below is a summary of each General Contractor's compliance with submittal of payroll and related documentation, for its own firm and that of its subcontractors, which validates contractor's meeting of the public works labor compliance requirements. Further detail on each contractor's level of compliance may be found in Exhibits 4, Document Tracking Logs, for each project.

PROJECT	BID PACKAGE #	General Contractor	Number of Contractors Within GC's Contract	Number of ACTIVE CONTRACTORS Deemed "NON-Compliant"	Most Recent Non- Compliance Issued Raised to GC / CM-at- Risk
Wellness Aquatics Inc 1	02-1 Site Setup	Alcorn Fence	1	1	5/2016 Monthly Report; Request for Documents issued 6/7/16
Wellness Aquatics Inc 1	03-1 Earthwork	FJ Willert	3	0	N/A; all contractors relatively compliant
Wellness Aquatics Inc 1 & 2	04-1 Concrete	Minegar	8	1	Request for Documents issued 6/10/16
Wellness Aquatics Inc 1	05-1 UG Wet Utilities	Interpipe	5	0	N/A; all contractors relatively compliant
Wellness Aquatics Inc 1	07-1 UG Electrical	Neal Electric	2	0	N/A; all contractors relatively compliant
Wellness Aquatics Inc 2	23-2 Plumbing	Interpipe	3	0	N/A; all contractors relatively compliant
Wellness Aquatics Inc 2	25-2 Electrical	Morrow Meadows	3	1	5/2016 Monthly Report; Request for Documents issued 6/7/16
NC-HEC	05 Site Utilities	Bali	1	1	5/2016 Monthly Report; Request for Documents issued 6/6/16
NC-HEC	07 Landscape	Pierre Landscape	1	1	5/2016 Monthly Report
NC-HEC	19 Metal Studs, Drywall, Insulation	Johnson Finch McClure	4	0	N/A; all contractors relatively compliant
NC-HEC	26 Plumbing	Advance Plumbing	2	0	N/A; all contractors relatively compliant
NC-HEC	27 HVAC	Jackson & Blanc	6	1	5/2016 Monthly Report; Request for Documents issued 6/6/16
NC-HEC	28 Electrical	Baker Electric	5	5	5/2016 Monthly Report; Request for Documents issued 6/6/16
Electrical Infrastructure	N/A	Southern Contracting Co	1	0	N/A; contractor is relatively compliant

### **EXHIBIT 2: WORKFORCE UTILIZATION REPORTS**

### **Projects:**

- Wellness Aquatics Increment 1 & 2 (Balfour Beatty)
- National City-Higher Education Center (Sundt)
- Electrical Infrastructure

## Southwestern College - Wellness Aquatics Increment 1 and 2 Contracts CBA Workforce Utilization Report (EXHIBIT 2)

REPORTING MONTH	CONTRACTORS	RATIO OF WEEKS REPORTED T MONTH		TOTAL NUMBER OF EMPLOYEES (POSITIONS) WORKING THIS MONTH	TOTAL NUMBER  OF  LOCAL-TO- <u>COUNTY</u> (RESIDENT)  WORKERS  THIS MONTH	% of LOCAL-TO- <u>COUNTY</u> WORKERS FILLING POSITIONS THIS MONTH	TOTAL NUMBER OF LOCAL-TO- <u>SWC</u> <u>DISTRICT</u> WORKERS THIS MONTH	% of LOCAL-TO- <u>SWC</u> <u>DISTRICT</u> WORKERS FILLING POSITIONS THIS MONTH
Sept-15	Site Setup_Alcorn Fence	1:1		1	1	100%	0	0%
Oct-15	Site Setup_Alcorn Fence	5:5		10	10	100%	3	30%
	Earthwork_FJ Willert	3:3		10	10	100%	2	20%
	UG Electrical_Neal Electric	4:4		3	3	100%	1	33%
Nov-15	Site Setup_Alcorn Fence	4:4		0	0	0%	0	0%
	Increment 1 – 05-1 UG Wet Utilities_ Interpipe	1:1		3	3	100%	0	0%
	Earthwork_FJ Willert	5:5		11	10	91%	2	20%
	UG Electrical Neal Electric	5:5		2	2	100%	1	50%
Dec-15	Site Setup_Alcorn Fence	4:4		0	0	0%	0	0%
	Increment 1 – 05-1 UG Wet Utilities_ Interpipe	5:5		4	4	100%	2	50%
	Increment 1 – 05-1 UG Wet Utilities_ FJ Willert	3:3		2	2	100%	1	50%
	Earthwork FJ Willert	5:5		8	8	100%	3	38%
	UG Electrical_Neal Electric	5 : 5		4	4	100%	1	25%
	UG Electrical_Select Electric	1:1		4	4	100%	0	0%
Jan-16	Site Setup Alcorn Fence	5:5		0	0	0%	0	0%
	Increment 1 – 05-1 UG Wet Utilities Interpipe	5:5		1	1	100%	0	0%
	Increment 1 – 05-1 UG Wet Utilities_ Old Castle Precast	1:1		1	1	100%	0	0%
	Earthwork_FJ Willert	4:4		7	6	86%	1	17%
	Earthwork_All Clean Sweeing dba: D&N Sweeping	2:2		1	1	100%	0	0%
	UG Electrical Neal Electric	4:4		0	0	0%	0	0%
	UG Electrical_Select Electric	4:4		4	3	75%	1	33%
	Site Setup_Alcorn Fence	4:4		0	0	0%	0	0%
Feb-16	Increment 1 – 05-1 UG Wet Utilities_ Interpipe	4:4		1	1	100%	0	0%
	Increment 1 – 05-1 UG Wet Utilities_ Old Castle Precast	4:4		3	2	67%	0	0%
	Concrete _ Minegar	4:4		5	3	60%	0	0%
	Concrete _ FJ Willert	1:1		1	0	0%	0	0%
	Inc 2: BP 08-2 Aggregate Piers _ FJ Willert	1:1		<u>·</u>	0	0%	0	0%
	Earthwork FJ Willert	4:4		5	5	100%	0	0%
	Earthwork All Clean Sweeing dba: D&N Sweeping	1:1		0	0	0%	0	0%
	UG Electrical_Neal Electric	4:4		0	0	0%	0	0%
	UG Electrical Select Electric	4:4		1	1	100%	0	0%
	Site Setup_Alcorn Fence	4:4		0	0	0%	0	0%
	Increment 1 – 05-1 UG Wet Utilities Interpipe	5 : 5		0	0	0%	0	0%
	Increment 1 – 05-1 UG Wet Utilities_ Bob's Crane	4:4		2	2	100%	0	0%
Mar-16	Increment 1 – 05-1 UG Wet Utilities Old Castle Precast	5 : 5		0	0	0%	0	0%
	Concrete _ Minegar	4:4		13	9	69%	3	33%
	Concrete _ Conco Pumping	4:4		1	0	0%	0	0%
	Concrete _ D&D Concrete	1:1		5	5	100%	2	40%
	Concrete Pacific Steel Group	4:4		8	1	13%	0	0%
	Concrete _ FJ Willert	4:4		2	2	100%	1	50%
	Inc 2: BP 08-2 Aggregate Piers _ Hayward Baker	4:4		11	8	73%	2	25%
	Inc 2: BP 08-2 Aggregate Piers _ FJ Willert	4:4		2	2	100%	1	50%
	Earthwork_FJ Willert	4:4	H	1	1	100%	0	0%
	UG Electrical_Neal Electric	4:4		0	0	0%	0	0%
	UG Electrical_Select Electric	4:4		0	0	0%	0	0%
	Site Setup_Alcorn Fence	3:4	**	0	0	0%	0	0%
	Increment 1 – 05-1 UG Wet Utilities_ Interpipe	4:4		2	2	100%	0	0%
Apr-16	Increment 1 – 05-1 UG Wet Utilities_ Old Castle Precast	2:2		0	0	0%	0	0%
	Concrete _ Minegar	4:4		3	2	67%	1	50%
	Concrete _ Conco Pumping	4:4		0	0	0%	0	0%
i	Concrete _ D&D Concrete	4:4		6	6	100%	0	0%
1								

### Southwestern College - Wellness Aquatics Increment 1 and 2 Contracts CBA Workforce Utilization Report (EXHIBIT 2)

	Concrete _ Pacific Steel Group	4:4		10	9	90%	3	33%
Apr-16 (Cont)	Concrete _ FJ Willert	4:4		2	1	50%	0	0%
Api-16 (Colli)	Inc 2: BP 08-2 Aggregate Piers _ Hayward Baker	4:4		0	0	0%	0	0%
	Inc 2: BP 08-2 Aggregate Piers _ FJ Willert	4:4		6	5	83%	0	0%
	Earthwork_FJ Willert	2:4	**	1	1	100%	0	0%
	UG Electrical_Neal Electric	1:4	**	0	0	0%	0	0%
	UG Electrical_Select Electric	5 : 5		0	0	0%	0	0%
	Site Setup_Alcorn Fence	0:0	**	0	0	0%	0	0%
	Increment 1 – 05-1 UG Wet Utilities_ Interpipe	5 : 5		0	0	0%	0	0%
	Concrete _ Minegar	3:4	**	1	1	100%	0	0%
May-16	Concrete _ Conco Pumping	5 : 5		0	0	0%	0	0%
	Concrete _ D&D Concrete	4:4		0	0	0%	0	0%
	Concrete _ Marco Crane	5 : 5		0	0	0%	0	0%
	Concrete _ Pacific Steel Group	2:4	**	0	0	0%	0	0%
	Concrete _ FJ Willert	4:4		2	1	50%	0	0%
	Inc 2: BP 25-2 Electrical _ Kendrick Excavation	3:5	**	1	1	100%	1	100%
	Inc 2: BP 08-2 Aggregate Piers _ FJ Willert	0:0	**	0	0	0%	0	0%

#### Notes:

Double asterisk (\*\*) Denotes not all workforce data for the month has been accounted for, due to contractor's non-submittal of Certified Payroll Records. Remaining data will be reflected in next monthly report.

Grey Highlight denotes a contractor that has finished its scope of work.

Yellow Highlight denotes an active contractor.

#### **CUMULATIVE STATISTICAL DATA**

COMOLATI	VE GIATIOTICAL DATA						
		RATIO OF WEEKS REPORTED THIS MONTH	TOTAL NUMBER OF EMPLOYEES (POSITIONS) WORKING THIS MONTH	TOTAL NUMBER OF LOCAL-TO- COUNTY (RESIDENT) WORKERS THIS MONTH	% of LOCAL-TO- COUNTY WORKERS FILLING POSITIONS THIS MONTH	TOTAL NUMBER OF LOCAL-TO-SWC DISTRICT WORKERS THIS MONTH	% of LOCAL-TO-SWC DISTRICT WORKERS FILLING POSITIONS THIS MONTH
SUB-TOTALS:	WAC 1 _ BP 03-1 Earthwork	30 : 32 **	44	42	95%	8	19%
SUB-TOTALS:	WAC 1_ BP 07-1 UG Electrical Utilities	45 : 48 **	18	17	94%	4	24%
SUB-TOTALS:	WAC 1 _ BP 02-1 Site Setup (Fence)	30 : 31 **	11	11	100%	3	27%
SUB-TOTALS:	WAC 1 _ BP 05-1 UG Wet Utilities	41 : 41	16	15	94%	3	20%
SUB-TOTALS:	WAC 1 & 2 _ BP 04-1 Concrete	76 : 79 **	80	54	68%	13	24%
SUB-TOTALS:	WAC 2 _ BP 08-2 Aggregate Piers	21 : 21	20	15	75%	3	20%
SUB-TOTALS:	WAC 2_BP 25-2 Electrical	3 : 9 **	1	1	100%	1	100%
TOTAL:	Number of weekly CPRs:	246 : 261 **	190	155	82%	35	23%

CBA GOALS:

90%
POSITIONS
FILLED BY
"LOCAL-TOCOUNTY"
WORKERS

35%
OF THE 90%
"LOCAL-TOCOUNTY"
POSITIONS
TO BE
FILLED BY
"LOCAL-TODISTRICT"
WORKERS

## Southwestern College - Wellness Aquatics Increment 1 and 2 Contracts CBA Workforce Utilization Report (EXHIBIT 2)

Nov-15	JOB TOTALS: BP 03-1 Earthwork	3:3	10	10	100%	2	20%
Dec-15	JOB TOTALS: BP 03-1 Earthwork	5:5	11	10	91%	2	20%
Jan-16	JOB TOTALS: BP 03-1 Earthwork	5:5	8	8	100%	3	38%
Feb-16	JOB TOTALS: BP 03-1 Earthwork	6:6	8	7	88%	1	17%
Mar-16	JOB TOTALS: BP 03-1 Earthwork	5:5	5	5	100%	0	0%
Apr-16	JOB TOTALS: BP 03-1 Earthwork	4:4	1	1	100%	0	0%
May-16	JOB TOTALS: BP 03-1 Earthwork	2:4 **	1	1	100%	0	0%
Nov-15	JOB TOTALS: BP 07-1 UG Electrical Utilities	4:4	3	3	100%	1	33%
Dec-15	JOB TOTALS: BP 07-1 UG Electrical Utilities	5:5	2	2	100%	1	50%
Jan-16	JOB TOTALS: BP 07-1 UG Electrical Utilities	6:6	8	8	100%	1	13%
Feb-16	JOB TOTALS: BP 07-1 UG Electrical Utilities	8:8	4	3	75%	1	33%
Mar-16	JOB TOTALS: BP 07-1 UG Electrical Utilities	8:8	1	1	0%	0	0%
Apr-16	JOB TOTALS: BP 07-1 UG Electrical Utilities	8:8	0	0	0%	0	0%
May-16	JOB TOTALS: BP 07-1 UG Electrical Utilities	6:9 **	0	0	0%	0	0%
Sep-15	JOB TOTALS: BP 02-1 Site Setup (Fence)	1:1	1	1	100%	0	0%
Oct-15	JOB TOTALS: BP 02-1 Site Setup (Fence)	5:5	10	10	100%	3	30%
Nov-15	JOB TOTALS: BP 02-1 Site Setup (Fence)	4:4	0	0	0%	0	0%
Dec-15	JOB TOTALS: BP 02-1 Site Setup (Fence)	4:4	0	0	0%	0	0%
Jan-16	JOB TOTALS: BP 02-1 Site Setup (Fence)	5:5	0	0	0%	0	0%
Feb-16	JOB TOTALS: BP 02-1 Site Setup (Fence)	4:4	0	0	0%	0	0%
Mar-16	JOB TOTALS: BP 02-1 Site Setup (Fence)	4:4	0	0	0%	0	0%
Apr-16	JOB TOTALS: BP 02-1 Site Setup (Fence)	3:4 **	0	0	0%	0	0%
May-16	JOB TOTALS: BP 02-1 Site Setup (Fence)	0:0	0	0	0%	0	0%
Nov-15	JOB TOTALS: BP 05-1 UG Wet Utilities	1:1	3	3	100%	0	0%
Dec-15	JOB TOTALS: BP 05-1 UG Wet Utilities	8:8	6	6	100%	3	50%
Jan-16	JOB TOTALS: BP 05-1 UG Wet Utilities	6:6	2	2	100%	0	0%
Feb-16	JOB TOTALS: BP 05-1 UG Wet Utilities	1:1	1	0	0%	0	0%
Mar-16	JOB TOTALS: BP 05-1 UG Wet Utilities	14:14	2	2	0%	0	0%
Apr-16	JOB TOTALS: BP 05-1 UG Wet Utilities	6:6	2	2	100%	0	0%
May-16	JOB TOTALS: BP 05-1 UG Wet Utilities	5:5	0	0	0%	0	0%
Feb-16	JOB TOTALS: BP 04-1 Concrete	6:6	7	3	43%	0	0%
Mar-16	JOB TOTALS: BP 04-1 Concrete	25 : 25	42	27	64%	9	33%
Apr-16	JOB TOTALS: BP 04-1 Concrete	22 : 22	28	22	79%	4	18%
May-16	JOB TOTALS: BP 04-1 Concrete	23 : 26 **	3	2	0%	0	0%
Feb-16	JOB TOTALS: Inc 2 _ BP 08-2 Aggregate Piers	1:1	1	0	0%	0	0%
Mar-16	JOB TOTALS: Inc 2 _ BP 08-2 Aggregate Piers	8:8	13	10	77%	3	30%
Apr-16	JOB TOTALS: Inc 2 _ BP 08-2 Aggregate Piers	8:8	6	5	83%	0	0%
May-16	JOB TOTALS: Inc 2 _ BP 08-2 Aggregate Piers	4:4	0	0	0%	0	0%
Apr-16	JOB TOTALS: Inc 2 _ BP 25-2 Electrical	0 : 4	0	0	0%	0	0%
May-16	JOB TOTALS: Inc 2 _ BP 25-2 Electrical	3:5 **	1	1	100%	1	100%

### Southwestern College - National City Higher Education Center CBA Workforce Utilization Report (EXHIBIT 2)

REPORTING MONTH	CONTRACTORS	RATIO O WEEKS REPORTED MONTH	THIS	TOTAL NUMBER OF EMPLOYEES (POSITIONS) WORKING THIS MONTH	TOTAL NUMBER OF LOCAL-TO- COUNTY (RESIDENT) WORKERS THIS MONTH	% of LOCAL-TO- COUNTY WORKERS FILLING POSITIONS THIS MONTH	TOTAL NUMBER OF LOCAL-TO-SWC DISTRICT WORKERS THIS MONTH	% of LOCAL-TO- <u>SWC</u> <u>DISTRICT</u> WORKERS FILLING POSITIONS THIS MONTH
	BP 26: Plumbing _ Advance Plumbing	2:2		2	2	100%	0	0%
Mar-16	BP 27: HVAC _ Jackson & Blanc	0 :1	**					
	BP 28: Electrical _ Baker Electric	0 :1	**					
	BP 05: Site Utilities _ Bali	4 : 4		1	0	0%	0	0%
	BP 19: Mtl Stds, DW, Ins _ Johnson Finch McClure	1:1		5	5	100%	0	0%
	BP 26: Plumbing _ Advance Plumbing	4 : 4		1	1	100%	0	0%
Apr-16	BP 27: HVAC _ Jackson & Blanc	0:4	**					
	BP 28: Electrical _ Baker Electric	4 : 4		2	2	100%	0	0%
	BP 28: Electrical _ Pyro Comm	4 : 4		2	2	100%	1	50%
	BP 28: Electrical _ World Bridge	2:2		3	3	100%	1	33%
	BP 05: Site Utilities _ Bali	2:4	**	0	0	0%	0	0%
	BP 07: Landscape _ Pierre Landscape	0:2	**	0	0	0%	0	0%
	BP 19: Mtl Stds, DW, Ins _ Johnson Finch McClure	5:5		2	2	100%	0	0%
	BP 26: Plumbing _ Advance Plumbing	4 : 4		1	1	100%	0	0%
May-16	BP 27: HVAC _ Jackson & Blanc	0:4	**					
	BP 27: HVAC _ Farwest	2:2		1	1	100%	0	0%
	BP 28: Electrical _ Baker Electric	4 : 5	**	0	0	0%	0	0%
	BP 28: Electrical _ Pyro Comm	3:5	**	0	0	0%	0	0%
	BP 28: Electrical _ World Bridge	5 : 5		0	0	0%	0	0%

Notes:

Double asterisk (\*\*) Denotes not all workforce data for the month has been accounted for, due to contractor's non-submittal of Certified Payroll Records. Remaining data will be reflected in next monthly report.

Grey Highlight denotes a contractor that has finished its scope of work.

Yellow Highlight denotes an active contractor.

CUMULAT	IVE STATISTICAL DATA						
		RATIO OF WEEKS REPORTED THIS MONTH	TOTAL NUMBER OF EMPLOYEES (POSITIONS) WORKING THIS MONTH	TOTAL NUMBER OF LOCAL-TO- COUNTY (RESIDENT) WORKERS THIS MONTH	% of LOCAL-TO- COUNTY WORKERS FILLING POSITIONS THIS MONTH	TOTAL NUMBER OF LOCAL-TO-SWC DISTRICT WORKERS THIS MONTH	% of LOCAL-TO-SWC DISTRICT WORKERS FILLING POSITIONS THIS MONTH
SUB-TOTALS:	JOB TOTALS: BP05 _ Site Utilities	6 : 8 **	1	0	0%	0	0%
SUB-TOTALS:	JOB TOTALS: BP07 _ Landscape	0 : 2 **	0	0	0%	0	0%
SUB-TOTALS:	JOB TOTALS: BP19 _ Mtl Stds, DW, Ins	6 : 6	7	7	100%	0	0%
SUB-TOTALS:	JOB TOTALS: BP26 _ Plumbing	10 : 10	4	4	100%	0	0%
SUB-TOTALS:	JOB TOTALS: BP27 _ HVAC	2 : 11 **	1	1	100%	0	0%
SUB-TOTALS:	JOB TOTALS: BP28 _ Electrical	22 : 26 **	7	7	100%	2	29%
TOTAL:	Number of weekly CPRs:	46 : 63 **	20	19	95%	2	11%
	CBA GOALS:				90%		35%

POSITIONS FILLED BY "LOCAL-TO-COUNTY" WORKERS 35%
OF THE 90%
"LOCAL-TOCOUNTY"
POSITIONS TO
BE FILLED BY
"LOCAL-TODISTRICT"
WORKERS

## Southwestern College - National City Higher Education Center CBA Workforce Utilization Report (EXHIBIT 2)

Apr-16	JOB TOTALS: BP05 _ Site Utilities	4:4	1	0	0%	0	0%
May-16	JOB TOTALS: BP05 _ Site Utilities	2:4 **	0	0	0%	0	0%
May-16	JOB TOTALS: BP07 _ Landscape	0:2 **	0	0	0%	0	0%
Apr-16	JOB TOTALS: BP19 _ Mtl Stds, DW, Ins	1:1	5	5	100%	0	0%
May-16	JOB TOTALS: BP19 _ Mtl Stds, DW, Ins	5:5	2	2	100%	0	0%
Mar-16	JOB TOTALS: BP26 _ Plumbing	2:2	2	2	100%	0	0%
Apr-16	JOB TOTALS: BP26 _ Plumbing	4:4	1	1	100%	0	0%
May-16	JOB TOTALS: BP26 _ Plumbing	4:4	1	1	100%	0	0%
Mar-16	JOB TOTALS: BP27 _ HVAC	0:1 **	0	0	0%	0	0%
Apr-16	JOB TOTALS: BP27 _ HVAC	0:4 **	0	0	0%	0	0%
May-16	JOB TOTALS: BP27 _ HVAC	2:6 **	1	1	100%	0	0%
Mar-16	JOB TOTALS: BP28 _ Electrical	0:1 **	0	0	0%	0	0%
Apr-16	JOB TOTALS: BP28 _ Electrical	10:10	7	7	100%	2	29%
May-16	JOB TOTALS: BP28 _ Electrical	12 : 15 **	0	0	0%	0	0%

#### SWC - Electrical Infrastructure Project Bid 1516-2012R **CBA Workforce Utilization Report (EXHIBIT 2)**

REPORTING MONTH	CONTRACTORS	RATIO OF WEEKS REPORTED THIS MONTH	TOTAL NUMBER OF EMPLOYEES (POSITIONS) WORKING THIS MONTH	TOTAL NUMBER OF LOCAL-TO- COUNTY (RESIDENT) WORKERS THIS MONTH	% of LOCAL-TO- COUNTY WORKERS FILLING POSITIONS THIS MONTH	TOTAL NUMBER OF LOCAL-TO- <u>SWC</u> <u>DISTRICT</u> WORKERS THIS MONTH	% of LOCAL-TO- <u>SWC</u> <u>DISTRICT</u> WORKERS FILLING POSITIONS THIS MONTH
Mar-16	Southern Contracting Co.	4:4	3	1	33%	0	0%
Apr-16	Southern Contracting Co.	4:4	4	3	75%	0	0%
May-16	Southern Contracting Co.	5 : 5	7	5	71%	1	20%

Double asterisk (\*\*) Denotes not all workforce data for the month has been accounted for, due to contractor's non-submittal of all monthly Certified Payroll Records. Remaining data will be reflected in next monthly report.

Grey Highlight denotes a contractor that has finished its scope of work.

Yellow Highlight denotes an active contractor.

CUMULATIVE	E STATISTICAL DATA						
		RATIO OF WEEKS REPORTED THIS MONTH	TOTAL NUMBER OF EMPLOYEES (POSITIONS) WORKING THIS MONTH	TOTAL NUMBER OF LOCAL-TO- COUNTY (RESIDENT) WORKERS THIS MONTH	% of LOCAL-TO- COUNTY WORKERS FILLING POSITIONS THIS MONTH	TOTAL NUMBER OF LOCAL-TO-SWC DISTRICT WORKERS THIS MONTH	% of LOCAL-TO-SWC DISTRICT WORKERS FILLING POSITIONS THIS MONTH
Mar-16	JOB TOTALS: Electrical Infra. 1516-2012R	4:4	3	1	33%	0	0%
Apr-16	JOB TOTALS: Electrical Infra. 1516-2012R	4:4	4	3	75%	0	0%
May-16	JOB TOTALS: Electrical Infra. 1516-2012R	5:5	7	5	71%	1	20%
TOTAL:	Number of weekly CPRs:	13 : 13	14	9	64%	1	11%
	CBA GOALS:				90%		<i>35</i> %
					<b>POSITIONS</b>		OF THE 90%
					FILLED BY		"LOCAL-TO
					"LOCAL-TO-		COUNTY"

COUNTY" **WORKERS** 

**POSITIONS** TO BE FILLED BY "LOCAL-TO-DISTRICT " **WORKERS** 

### **EXHIBIT 3: APPRENTICESHIP RATIO REPORTS**

### **Projects:**

- Wellness Aquatics Increment 1 & 2 (Balfour Beatty)
- National City-Higher Education Center (Sundt)
- Electrical Infrastructure

								Journeyman vs A	Apprentice Hours
Contractor Name		Worker's Last Name	Zip	Zip Local to SD County ?	Zip Local to SWC?	Work Classification (must match CPR Work Class)	LEVEL (i.e. "J" = Journeyman; "A" = Apprentice)	JOURNEYMAN HOURS (Straight Time Only for JM:App Ratio Review)	APPRENTICE HOURS
EARTHWORK CONTRACT (FJ Wille	rt)								
Wellness Aquatic Complex_Inc 1&2 - Earthwork	FJ Willert	Fortune	92020	YES	No	Laborer Group 1	J	32.0	
Wellness Aquatic Complex_Inc 1&2 - Earthwork	FJ Willert	Smith	91945	YES	No	Laborer Group 1	J	24.0	
Wellness Aquatic Complex_Inc 1&2 - Earthwork Wellness Aquatic Complex_Inc 1&2 - Earthwork	FJ Willert FJ Willert	Santana Rios	92069 92105	YES YES	No No	Laborer Group 1 Laborer Group 1	J J	32.0 163.0	
Wellness Aquatic Complex_Inc 1&2 - Earthwork  Wellness Aquatic Complex_Inc 1&2 - Earthwork	FJ Willert	Edwards	92110	YES	No	Laborer Group 1	.J	12.5	
Wellness Aquatic Complex_Inc 1&2 - Earthwork	FJ Willert	Ramirez	91913	YES	YES	Laborer Group 1	J	8.0	
Wellness Aquatic Complex_Inc 1&2 - Earthwork	FJ Willert	Diaz	91977	YES	No	Laborer Group 1	J	8.0	
Wellness Aquatic Complex_Inc 1&2 - Earthwork Wellness Aquatic Complex_Inc 1&2 - Earthwork	FJ Willert FJ Willert	Velarde Cabrera	91950 92592	YES No	YES No	Laborer Group 1 Laborer Group 1	J J	8.0 109.0	
Wellness Aquatic Complex_Inc 1&2 - Earthwork  Wellness Aquatic Complex_Inc 1&2 - Earthwork	FJ Willert	Morton	92392	YES	No	Laborer Group 1	.J	8.0	
Wellness Aquatic Complex_Inc 1&2 - Earthwork	FJ Willert	Gomez	92105	YES	No	Laborer Per 2	App	6.0	19.0
Wellness Aquatic Complex_Inc 1&2 - Earthwork	FJ Willert	Ramirez	91913	YES	YES	Laborer Per 4	App		47.0
Wellness Aquatic Complex_Inc 1&2 - Earthwork	FJ Willert	Barlow	92129	YES	No	Op Eng Per 1	App	40.0	54.0
Wellness Aquatic Complex_Inc 1&2 - Earthwork Wellness Aquatic Complex_Inc 1&2 - Earthwork	FJ Willert FJ Willert	Howland Garcia	91935 92065	YES YES	No No	Operating Eng 10 Operating Eng 10	J J	48.0 8.0	
Wellness Aquatic Complex_Inc 1&2 - Earthwork	FJ Willert	Mullins	91945	YES	No	Operating Eng 10	J	17.0	
Wellness Aquatic Complex_Inc 1&2 - Earthwork	FJ Willert	Boyens	92059	YES	No	Operating Eng 10	J	16.0	
Wellness Aquatic Complex_Inc 1&2 - Earthwork	FJ Willert	Wallace	92071	YES	No	Operating Eng 10	J	8.0	
Wellness Aquatic Complex, Inc 182 - Earthwork	FJ Willert FJ Willert	Albers	92025	YES	No	Operating Eng 10	J		
Wellness Aquatic Complex_Inc 1&2 - Earthwork Wellness Aquatic Complex_Inc 1&2 - Earthwork	FJ Willert FJ Willert	McKay Kaland	92109 92021	YES YES	No No	Operating Eng 13 Operating Eng 15	J J	8.0 73.5	
Wellness Aquatic Complex_Inc 1&2 - Earthwork  Wellness Aquatic Complex_Inc 1&2 - Earthwork	FJ Willert	Embleton	92587	No	No	Operating Eng 15	J	41.5	
Wellness Aquatic Complex_Inc 1&2 - Earthwork	FJ Willert	Smith	91911	YES	YES	Operating Eng 15	Ĵ	391.0	
Wellness Aquatic Complex_Inc 1&2 - Earthwork	FJ Willert	Groshans	92020	YES	No	Operating Eng 15	J	14.5	
Wellness Aquatic Complex_Inc 1&2 - Earthwork	FJ Willert	Stewart	91902	YES	YES	Operating Eng 4	J	2.0	
Wellness Aquatic Complex_Inc 1&2 - Earthwork Wellness Aquatic Complex_Inc 1&2 - Earthwork	FJ Willert FJ Willert	Sanchez	91910 92083	YES YES	YES	Operating Eng 4	J J	54.5 28.0	
Wellness Aquatic Complex_Inc 1&2 - Earthwork  Wellness Aquatic Complex_Inc 1&2 - Earthwork	FJ Willert	Trujillo Smith	92083	YES	No YES	Operating Eng 6 Operating Eng 8	J	105.0	
Wellness Aquatic Complex_Inc 1&2 - Earthwork	FJ Willert	Vidal	92173	YES	YES	Operating Eng 8	J	56.0	
Wellness Aquatic Complex_Inc 1&2 - Earthwork	FJ Willert	Brown	92025	YES	No	Operating Eng 8	J	8.0	
Wellness Aquatic Complex_Inc 1&2 - Earthwork	FJ Willert	Fehler	92021	YES	No	Operating Eng 8	J	145.0	
Wellness Aquatic Complex_Inc 1&2 - Earthwork	FJ Willert	Goldgate	92021	YES	No	Operating Eng 8	J	99.0	
Wellness Aquatic Complex_Inc 1&2 - Earthwork Wellness Aquatic Complex_Inc 1&2 - Earthwork	FJ Willert FJ Willert	Phillippi Scheurn	92116 92040	YES YES	No No	Operating Eng 8 Operating Eng 8	J J	0.0 13.0	
Wellness Aquatic Complex_Inc 1&2 - Earthwork	FJ Willert	Geraci	92019	YES	No	Operating Eng 8	J	60.0	
Wellness Aquatic Complex_Inc 1&2 - Earthwork	FJ Willert	Riffle	92040	YES	No	Operating Eng 8	J	113.0	
Wellness Aquatic Complex_Inc 1&2 - Earthwork	FJ Willert	Wilkerson	92065	YES	No	Operating Eng 8	J	16.0	
Wellness Aquatic Complex_Inc 1&2 - Earthwork	FJ Willert	Scheurn	92040	YES	No	Operating Eng 8	J	42.5	
Wellness Aquatic Complex_Inc 1&2 - Earthwork Wellness Aquatic Complex_Inc 1&2 - Earthwork	FJ Willert FJ Willert	Elliot Hunter	92065 91977	YES YES	No No	Operating Eng 8 Operating Eng 8	J J	8.0 8.0	
Wellness Aquatic Complex_Inc 1&2 - Earthwork Wellness Aquatic Complex_Inc 1&2 - Earthwork	FJ Willert	Medina	92108	YES	No	Operating Eng 8	.J	6.0	
Wellness Aquatic Complex_Inc 1&2 - Earthwork	FJ Willert	Van Zant	92109	YES	No	Teamster 3	Ĵ	20.0	
Wellness Aquatic Complex_Inc 1&2 - Earthwork	FJ Willert	Davenport	92171	YES	No	Teamster 4	J	45.0	
TOTALS FOR FJ WILLERT					_			1794.0	120.0
								1389.5	54
						Apprenticeship Ratio			
					ERT	Status (by CRAF		Required Minimum Hours by Apprentice:	Exempt; no more than 5 OE per day
					끸			APPRENTICESHIP COMPLIANCE STATUS:	Compliant
					M			404.5	66
					N. C.	Apprenticeship Ratio			
					_	Status (by CRAF		Required Minimum Hours by Apprentice:	Exempt; no more than 4 Laborers per day
						(,	-,-	APPRENTICESHIP COMPLIANCE STATUS:	Compliant
Wellness Aquatic Complex_Inc 1&2 - Earthwork	Day & Night Sweeping (All Clean Sweeping)	Sanaloa	92056	YES	No	Teamster Grp 4	J	8.0	
TOTALS FOR DAY & NIGHT SWEEP		Janaioa	92030	ILS	INO	reamster Grp 4	J	8.0	0
TOTALOT ON DAT & MIGHT SWELL	1140				m			0.0	
					_ ≚	Apprenticeship Ratio	o Compliance	Required Minimum Hours by Apprentice:	0
					% III	Status			
					NE D	(by CRAF	·T):	APPRENTICESHIP COMPLIANCE STATUS:	Non Apprenticeable (San Diego County)
					Ś				
WET UTILITIES CONTRACT (INTER	,								
Increment 1 – 05-1 UG Wet Utilities	FJ Willert	Johnson	92143	YES	YES	Op Eng Period 6	App	05.0	86.0
Increment 1 – 05-1 UG Wet Utilities	FJ Willert	Phillippi	92116	YES	No	Operating Eng 8	J	86.0 86.0	86.0
TOTALS FOR FJ WILLERT (Wet Util	illes)								
					RT	Apprenticeship Ratio	o Compliance	86.0	86
					교류	Status		Required Minimum Hours by Apprentice:	Exempt; no more than 5 Operators per
					MI	(by CRAF	T):	APPRENTICESHIP COMPLIANCE STATUS:	day Compliant
Increment 1 – 05-1 UG Wet Utilities	Interpipe	Itlong	92103	YES	No	Plumber Period 1	Арр	THE THE COURT EMPLE STATUS:	63.0
Increment 1 – 05-1 UG Wet Utilities	Interpipe	Ingram	91945	YES	No	Plumber Period 1	Арр Арр		476.5
Increment 1 – 05-1 UG Wet Utilities	Interpipe	Macdhubhain	92078	YES	No	Plumber Period 1	Арр		478.0
Increment 1 – 05-1 UG Wet Utilities	Interpipe	Arway	91941	YES	No	Op Eng Period 1	Арр		120.0
Increment 1 – 05-1 UG Wet Utilities	Interpipe	Bussell	92019	YES	No	Plumber Period 1	App		12.3
Increment 1 – 05-1 UG Wet Utilities Increment 1 – 05-1 UG Wet Utilities	Interpipe Interpipe	Espana-Mont	92122 91902	YES YES	No YES	Plumber Period 1	App J	509.0	16.3
Increment 1 – 05-1 UG Wet Utilities Increment 1 – 05-1 UG Wet Utilities	Interpipe	Hutcheson Mendez	91902	YES	No.	Operating Eng 8 Operating Eng 8	J	317.0	
				0		,	-	517.0	

	w	ORKER DATA						Journeyman vs A	pprentice Hours
Contractor Name		Worker's Last Name	Zip	Zip Local to SD County ?	Zip Local to SWC?	Work Classification (must match CPR Work Class)	LEVEL (i.e. "J" = Journeyman; "A" = Apprentice)	JOURNEYMAN HOURS  (Straight Time Only for JM:App Ratio Review)	APPRENTICE HOURS
Increment 1 – 05-1 UG Wet Utilities	Interpipe	Sunico	91914	YES		Plumber	J	524.5	
Increment 1 – 05-1 UG Wet Utilities Increment 1 – 05-1 UG Wet Utilities	Interpipe Interpipe	Welch Baldwin	92024 92021	YES YES	No No	Plumber Plumber	J	706.0 555.5	
TOTALS FOR INTERPIPE						1		2612.0	1166.0
						Apprenticeship Ratio	Compliance	826.0	0
					핊	Status (by CRAF	г):	Required Minimum Hours by Apprentice:	Exempt; no more than 5 OE per day
					ERPI			APPRENTICESHIP COMPLIANCE STATUS:	Compliant
					N	Apprenticeship Ratio	Compliance	1786.0	1046
						Status (by CRAF	г):	Required Minimum Hours by Apprentice:	357
Incompany 4 OF 4 HO Was Highling	014 04-		20054	1/50				APPRENTICESHIP COMPLIANCE STATUS:	Compliant
Increment 1 – 05-1 UG Wet Utilities Increment 1 – 05-1 UG Wet Utilities	Old Castle Old Castle	Senteno Banuelos	92054 92064	YES YES		Laborer Grp 4 Laborer Grp 4	J J	12.8 4.0	
Increment 1 – 05-1 UG Wet Utilities Increment 1 – 05-1 UG Wet Utilities	Old Castle Old Castle	Rodriguez Gutierrez	92551 92081	No YES		Laborer Grp 4 Laborer Grp 4	J J	1.5 4.3	
TOTALS FOR OLD CASTLE PRECA			22001	0		о.р.		22.5	0.0
					LE .	Apprenticeship Ratio	Compliance	22.5	0
					OLD	Status (by CRAF		Required Minimum Hours by Apprentice:	Exempt; no more than 4 Laborers per day
Increment 1 – 05-1 UG Wet Utilities	Bob's Crane	Bossard	92025	YES	No	Op Eng Crane Group 2	J	APPRENTICESHIP COMPLIANCE STATUS: 2.5	Compliant
Increment 1 – 05-1 UG Wet Utilities	Bob's Crane	Robbins	92119	YES	No	Op Eng Crane Group 10	Ĵ	2.5	
TOTALS FOR BOB's CRANE					_	1		53.3	0.0
					BS	Apprenticeship Ratio	Compliance	53.3  Required Minimum Hours by Apprentice:	0 Exempt; no more than 5 Operators per
					BOBS	(by CRAF	Г):	APPRENTICESHIP COMPLIANCE STATUS:	dav Compliant
UG ELECTRICAL CONTRACT (NEAI	L ELECTRIC)								·
UG ELECTRICAL (NEAL ELECTRIC) CONTRACT	Neal Electric	McInerneary	92026	YES	NO	Inide Wireman App Per	App		32.0
UG ELECTRICAL (NEAL ELECTRIC) CONTRACT	Neal Electric	Sanchez	91950	YES		Inside Wireman App Per	App		4.0
UG ELECTRICAL (NEAL ELECTRIC) CONTRACT	Neal Electric	Farnham	92021	YES		Street Light Utility Tech 1		3.0	· · ·
UG ELECTRICAL (NEAL ELECTRIC) CONTRACT	Neal Electric	Zamora Ayal	92021	YES		Street Light Utility Tech 3		11.0	
UG ELECTRICAL (NEAL ELECTRIC) CONTRACT	Neal Electric	Valenzuela	91910	YES		Inide Wireman	J	39.0	
UG ELECTRICAL (NEAL ELECTRIC) CONTRACT	Neal Electric	Bowman	92082	YES		Inide Wireman	J	24.0	
UG ELECTRICAL (NEAL ELECTRIC) CONTRACT	Neal Electric	Hanselmeier	92126	YES		Inide Wireman	J	40.0	
UG ELECTRICAL (NEAL ELECTRIC) CONTRACT	Neal Electric						J		
UG ELECTRICAL (NEAL ELECTRIC)	Neal Electric	Kistler	92040	YES	NO				
			04000	VEC		Inide Wireman	J ,	142.0	
CONTRACT TOTALS FOR NEAL ELECTRIC	Nedi Electric	Weygandt	91932	YES		Inide Wireman Inide Wireman	J	80.0 339.0	36.0
	Neal Electric	Weygandt	91932	YES		Inide Wireman	J	80.0	36.0 36
	Near Electric	Weygandt	91932	YES	EAL CTRIC	Inide Wireman  Apprenticeship Ratic Status	J • Compliance	80.0 339.0	
	Neal Electric	Weygandt	91932	YES		Inide Wireman  Apprenticeship Ratio	J • Compliance	80.0 339.0	36 68 Not Currently Meeting Minimum State
TOTALS FOR NEAL ELECTRIC  UG ELECTRICAL (NEAL ELECTRIC)					NEAL SECTRIC	Apprenticeship Ratic Status (by CRAF	Compliance	80.0 339.0 339.0 Required Minimum Hours by Apprentice: APPRENTICESHIP COMPLIANCE STATUS:	36 68
TOTALS FOR NEAL ELECTRIC  UG ELECTRICAL (NEAL ELECTRIC) CONTRACT UG ELECTRICAL (NEAL ELECTRIC)	Select Electric	Anderson	92065	YES	oz NEAL SECTRIC	Apprenticeship Ratio Status (by CRAF) Street Light Utility Tech 1	Compliance T):	80.0 339.0 339.0 Required Minimum Hours by Apprentice: APPRENTICESHIP COMPLIANCE STATUS:	36 68 Not Currently Meeting Minimum State
TOTALS FOR NEAL ELECTRIC  UG ELECTRICAL (NEAL ELECTRIC) CONTRACT UG ELECTRICAL (NEAL ELECTRIC) CONTRACT UG ELECTRICAL (NEAL ELECTRIC)	Select Electric	Anderson Rohner	92065 91901	YES YES	Ne RECTRIC	Apprenticeship Ratio Status (by CRAF) Street Light Utility Tech 1	Compliance T):	80.0 339.0 339.0 Required Minimum Hours by Apprentice: APPRENTICESHIP COMPLIANCE STATUS: 16.0 8.0	36 68 Not Currently Meeting Minimum State
UG ELECTRICAL (NEAL ELECTRIC) CONTRACT UG ELECTRICAL (NEAL ELECTRIC)	Select Electric Select Electric Select Electric	Anderson Rohner Castellanes	92065 91901 92065	YES YES YES	No N	Apprenticeship Ratic Status (by CRAF  Street Light Utility Tech 1  Street Light Utility Tech 1	O Compliance T):  J J	80.0 339.0 339.0 Required Minimum Hours by Apprentice: APPRENTICESHIP COMPLIANCE STATUS: 16.0 8.0	36 68 Not Currently Meeting Minimum State
UG ELECTRICAL (NEAL ELECTRIC) CONTRACT UG ELECTRICAL (NEAL ELECTRIC)	Select Electric Select Electric Select Electric Select Electric	Anderson Rohner Castellanes Rohner	92065 91901 92065 92021	YES YES YES	No N	Apprenticeship Ratio Status (by CRAF)  Street Light Utility Tech 1  Street Light Utility Tech 1  Street Light Utility Tech 1	J J J J J J	80.0 339.0 Required Minimum Hours by Apprentice: APPRENTICESHIP COMPLIANCE STATUS: 16.0 8.0 16.0	36 68 Not Currently Meeting Minimum State
UG ELECTRICAL (NEAL ELECTRIC) CONTRACT UG ELECTRICAL (NEAL ELECTRIC) UG ELECTRICAL (NEAL ELECTRIC) CONTRACT UG ELECTRICAL (NEAL ELECTRIC) UG ELECTRICAL (NEAL ELECTRIC)	Select Electric Select Electric Select Electric Select Electric Select Electric	Anderson Rohner Castellanes Rohner Aguilar	92065 91901 92065 92021 92154	YES YES YES YES YES	No No No YES	Apprenticeship Ratio Status (by CRAF)  Street Light Utility Tech 1  Street Light Utility Tech 1  Street Light Utility Tech 1  Street Light Utility Tech 2	Compliance T):  J J J J J J J J J J J J J J J J J J	80.0 339.0 Required Minimum Hours by Apprentice: APPRENTICESHIP COMPLIANCE STATUS: 16.0 8.0 16.0 16.0	36 68 Not Currently Meeting Minimum State
UG ELECTRICAL (NEAL ELECTRIC) CONTRACT UG ELECTRICAL (NEAL ELECTRIC)	Select Electric Select Electric Select Electric Select Electric Select Electric Select Electric	Anderson Rohner Castellanes Rohner Aguilar Bunch	92065 91901 92065 92021 92154 91977	YES YES YES YES YES YES	No No No YES	Apprenticeship Ratio Status (by CRAF)  Street Light Utility Tech 1 Street Light Utility Tech 1 Street Light Utility Tech 1 Street Light Utility Tech 2	Compliance T):  J J J J J J J J J J J J J J J J J J	80.0 339.0 Required Minimum Hours by Apprentice: APPRENTICESHIP COMPLIANCE STATUS: 16.0 8.0 16.0 16.0 16.0	36 68 Not Currently Meeting Minimum State
TOTALS FOR NEAL ELECTRIC  UG ELECTRICAL (NEAL ELECTRIC) CONTRACT UG ELECTRICAL (NEAL ELECTRIC) UG ELECTRICAL (NEAL ELECTRIC) UG ELECTRICAL (NEAL ELECTRIC)	Select Electric	Anderson Rohner Castellanes Rohner Aguilar Bunch Murry III	92065 91901 92065 92021 92154 91977 91977	YES YES YES YES YES YES YES	No N	Apprenticeship Ratio Status (by CRAF)  Street Light Utility Tech 1 Street Light Utility Tech 1 Street Light Utility Tech 1 Street Light Utility Tech 2 Street Light Utility Tech 3 Elec Sound Comm Elec Sound Comm	Compliance T):  J J J J J J J J J J J J J J J J J J	80.0 339.0 Required Minimum Hours by Apprentice: APPRENTICESHIP COMPLIANCE STATUS: 16.0 8.0 16.0 16.0 16.0 8.0	36 68 Not Currently Meeting Minimum State
UG ELECTRICAL (NEAL ELECTRIC) CONTRACT UG ELECTRICAL (NEAL ELECTRIC) UG ELECTRICAL (NEAL ELECTRIC)	Select Electric	Anderson Rohner Castellanes Rohner Aguilar Bunch Murry III	92065 91901 92065 92021 92154 91977 91977 92562	YES YES YES YES YES YES YES No	No N	Apprenticeship Ratio Status (by CRAF  Street Light Utility Tech 1 Street Light Utility Tech 1 Street Light Utility Tech 2 Street Light Utility Tech 3 Elec Sound Comm Elec Sound Comm Elec Sound Comm Inide Wireman	Compliance T):  J J J J J J J J J J J J J J J J J J	80.0 339.0 Required Minimum Hours by Apprentice: APPRENTICESHIP COMPLIANCE STATUS: 16.0 8.0 16.0 16.0 16.0 8.0 8.0	36 68 Not Currently Meeting Minimum State
UG ELECTRICAL (NEAL ELECTRIC) CONTRACT	Select Electric	Anderson Rohner Castellanes Rohner Aguilar Bunch Murry III	92065 91901 92065 92021 92154 91977 91977	YES YES YES YES YES YES YES	No N	Apprenticeship Ratio Status (by CRAF)  Street Light Utility Tech 1 Street Light Utility Tech 1 Street Light Utility Tech 1 Street Light Utility Tech 2 Street Light Utility Tech 3 Elec Sound Comm Elec Sound Comm	Compliance T):  J J J J J J J J J J J J J J J J J J	80.0 339.0 Required Minimum Hours by Apprentice: APPRENTICESHIP COMPLIANCE STATUS: 16.0 8.0 16.0 16.0 16.0 8.0	36 68 Not Currently Meeting Minimum State
UG ELECTRICAL (NEAL ELECTRIC) CONTRACT UG ELECTRICAL (NEAL ELECTRIC)	Select Electric	Anderson Rohner Castellanes Rohner Aguilar Bunch Murry III	92065 91901 92065 92021 92154 91977 91977 92562	YES YES YES YES YES YES YES No	No N	Apprenticeship Ratic Status (by CRAF)  Street Light Utility Tech 1  Street Light Utility Tech 1  Street Light Utility Tech 2  Street Light Utility Tech 2  Elec Sound Comm  Elec Sound Comm  Elec Sound Comm  Inide Wireman  Street Light Utility Tech 1	Compliance T):  J J J J J J J J J J J J J J J J J J	80.0 339.0 Required Minimum Hours by Apprentice: APPRENTICESHIP COMPLIANCE STATUS: 16.0 8.0 16.0 16.0 16.0 8.0 30.0	36 68 Not Currently Meeting Minimum State Ratio
UG ELECTRICAL (NEAL ELECTRIC) CONTRACT UG ELECTRICAL (NEAL ELECTRIC)	Select Electric	Anderson Rohner Castellanes Rohner Aguilar Bunch Murry III	92065 91901 92065 92021 92154 91977 91977 92562	YES YES YES YES YES YES YES No	ECT ON ON ON ON ON SELECTRIC	Apprenticeship Ratio Status (by CRAF)  Street Light Utility Tech 1  Elec Sound Comm Elec Sound Comm Inide Wireman Street Light Utility Tech 1	Compliance  T):  J J J J J J J Compliance	80.0 339.0 Required Minimum Hours by Apprentice: APPRENTICESHIP COMPLIANCE STATUS: 16.0 8.0 16.0 16.0 16.0 8.0 30.0 16.0 118.0	36 68 Not Currently Meeting Minimum State Ratio
UG ELECTRICAL (NEAL ELECTRIC) CONTRACT UG ELECTRICAL (NEAL ELECTRIC)	Select Electric	Anderson Rohner Castellanes Rohner Aguilar Bunch Murry III	92065 91901 92065 92021 92154 91977 91977 92562	YES YES YES YES YES YES YES No	NEC LATER ON NEW LATER ON NO	Apprenticeship Ratio Status (by CRAF  Street Light Utility Tech 1 Street Light Utility Tech 1 Street Light Utility Tech 2 Street Light Utility Tech 3 Elec Sound Comm Elec Sound Comm Elec Sound Comm Inide Wireman Street Light Utility Tech 1	Compliance  T):  J J J J J J J Compliance	80.0 339.0 Required Minimum Hours by Apprentice: APPRENTICESHIP COMPLIANCE STATUS: 16.0 8.0 16.0 16.0 16.0 8.0 30.0 16.0 118.0	36 68 Not Currently Meeting Minimum State Ratio  0.0 0 24 DAS-142s on file; Compliant with CCR
UG ELECTRICAL (NEAL ELECTRIC) CONTRACT UG ELECTRICAL (NEAL ELECTRIC)	Select Electric	Anderson Rohner Castellanes Rohner Aguilar Bunch Murry III	92065 91901 92065 92021 92154 91977 91977 92562	YES YES YES YES YES YES YES No	ECT ON ON ON ON ON SELECTRIC	Apprenticeship Ratio Status (by CRAF)  Street Light Utility Tech 1  Elec Sound Comm Elec Sound Comm Inide Wireman Street Light Utility Tech 1	Compliance  T):  J J J J J J J Compliance	80.0 339.0 Required Minimum Hours by Apprentice:  APPRENTICESHIP COMPLIANCE STATUS:  16.0 8.0 16.0 16.0 16.0 18.0 18.0 18.0 Required Minimum Hours by Apprentice:	36 68 Not Currently Meeting Minimum State Ratio  0.0
UG ELECTRICAL (NEAL ELECTRIC) CONTRACT UG ELECTRICAL (NEAL ELECTRIC) TOTALS FOR SELECT ELECTRIC	Select Electric	Anderson Rohner Castellanes Rohner Aguilar Bunch Murry III	92065 91901 92065 92021 92154 91977 91977 92562	YES YES YES YES YES YES YES No	SELECT SELECT ON ON O	Apprenticeship Ratio Status (by CRAF)  Street Light Utility Tech 1  Elec Sound Comm Elec Sound Comm Inide Wireman Street Light Utility Tech 1	Compliance  T):  J J J J J J J Compliance	80.0 339.0 Required Minimum Hours by Apprentice:  APPRENTICESHIP COMPLIANCE STATUS:  16.0 8.0 16.0 16.0 16.0 18.0 18.0 18.0 Required Minimum Hours by Apprentice:	36 68 Not Currently Meeting Minimum State Ratio  0.0 0 24 DAS-142s on file; Compliant with CCR

	wc	ORKER DATA						Journeyman vs A	pprentice Hours
	W	Worker's		Zip Local to SD County	Zip Local to	Work Classification (must match CPR	LEVEL (i.e. "J" = Journeyman; "A" =	JOURNEYMAN HOURS  (Straight Time Only for JM:App Ratio Review)	APPRENTICE HOURS
Contractor Name Site Setup	Alcorn Fence	Last Name Danielson	<b>Zip</b> 92040	? YES	SWC?	Work Class) Operating Eng Grp 4	Apprentice)	4.0	
Site Setup	Alcorn Fence	Danielson	92040	YES	No	Operating Eng Grp 3	J	16.0	
Site Setup	Alcorn Fence	Tolentino	92115	YES	No	Laborer Grp 3	J	84.0	
Site Setup	Alcorn Fence	Ochoa	92105	YES	No	Laborer Grp 3	J	24.0	
Site Setup Site Setup	Alcorn Fence Alcorn Fence	Damien Sedano	91950 91945	YES YES	YES No	Laborer Grp 3 Laborer Grp 5	J	8.0 16.0	
Site Setup	Alcorn Fence	Arcos	92173	YES	YES	Laborer Grp 3	J	16.0	
Site Setup	Alcorn Fence	Tolentino	92115	YES	No	Laborer Grp 5	J	8.0	
TOTALS FOR ALCORN FENCE								601.5	1
						Apprenticeship Ratio	Compliance	20.0	0
					NCE	Status		Required Minimum Hours by Apprentice:	Exempt; no more than 5 OE per da
					FEN	(by CRAF	T):	APPRENTICESHIP COMPLIANCE STATUS:	Compliant
					7			342.5	110
					COR	Apprenticeship Ratio		Required Minimum Hours by Apprentice:	Exempt; no more than 4 Laborers per
					AL	Status (by CRAF			
						(3) 2.31		APPRENTICESHIP COMPLIANCE STATUS:	Compliant
CONCRETE CONTRACT (MINEGAR)									
CONCRETE (MINEGAR) CONTRACT	Minegar	Mendoza-Pla	92084	YES	No	Carp Per 1	Арр		
CONCRETE (MINEGAR) CONTRACT CONCRETE (MINEGAR) CONTRACT	Minegar Minegar	Miranda Bastides	92113 92114	YES YES	No No	Carp Per 1 Carp Per 3	App App		:
CONCRETE (MINEGAR) CONTRACT	Minegar	Bastides	92102	YES	No	Carp Per 4	Арр		
CONCRETE (MINEGAR) CONTRACT	Minegar	Islas	92084	YES	No	Carp Per 5	App		
CONCRETE (MINEGAR) CONTRACT CONCRETE (MINEGAR) CONTRACT	Minegar	Scranton	92530	No	No	Carp Per 7	App		:
CONCRETE (MINEGAR) CONTRACT	Minegar Minegar	Southworth Lamas	92592 92027	No YES	No No	Carpenter Carpenter	J	160.0 184.5	
CONCRETE (MINEGAR) CONTRACT	Minegar	Serrano	92084	YES	No	Carpenter	J	225.5	
CONCRETE (MINEGAR) CONTRACT	Minegar	Garcia	92084	YES	No	Carpenter	J	358.0	
CONCRETE (MINEGAR) CONTRACT	Minegar	Geisler	92530	No	No	Carpenter	J	156.5	
CONCRETE (MINEGAR) CONTRACT CONCRETE (MINEGAR) CONTRACT	Minegar Minegar	Morales Islas	92083 92084	YES YES	No No	Carpenter Carpenter	J	108.0 132.0	
CONCRETE (MINEGAR) CONTRACT	Minegar	Ochoa	92154	YES	YES	Carpenter	J	160.0	
CONCRETE (MINEGAR) CONTRACT	Minegar	Martinez	91932	YES	YES	Carpenter	J	221.5	
CONCRETE (MINEGAR) CONTRACT	Minegar	Moreno	92220	No	No	Carpenter	J	95.5	
CONCRETE (MINEGAR) CONTRACT CONCRETE (MINEGAR) CONTRACT	Minegar Minegar	Gomez Llano Knight	91932 92373	YES No	YES No	Carpenter Carpenter	J	56.0 10.0	
CONCRETE (MINEGAR) CONTRACT	Minegar	Bazan	92083	YES	No	Carpenter	J	16.0	
CONCRETE (MINEGAR) CONTRACT	Minegar	Wildey	92530	No	No	Carpenter (NU)	J	375.5	
CONCRETE (MINEGAR) CONTRACT	Minegar	Castaneda	91950	YES	YES	Carpenter (NU)	J	147.0	
CONCRETE (MINEGAR) CONTRACT	Minegar	Torres	92585	No	No	Carpenter (NU)	J	153.5 1801.5	7
TOTALS FOR MINEGAR (Concrete)					œ	1			
					GAF	Apprenticeship Ratio		1801.5	761
					Ä	Status (by CRAF		Required Minimum Hours by Apprentice:	360
					W	(by OKAI	1).	APPRENTICESHIP COMPLIANCE STATUS:	Compliant
CONCRETE (MINEGAR) CONTRACT	FJ Willert	Cabrera	92592	No	No	Laborer Grp 1	J	8.0	
CONCRETE (MINEGAR) CONTRACT	FJ Willert FJ Willert	Medina III Medina	92595 92108	No YES	No No	Op Eng Grp 8 Op Eng Grp 8	J	14.0 26.0	
CONCRETE (MINEGAR) CONTRACT	FJ Willert	Geraci	92019	YES	No	Op Eng Grp 8	J	14.0	
, ,			92129	YES	No	Op Eng Period 1	Арр		
CONCRETE (MINEGAR) CONTRACT CONCRETE (MINEGAR) CONTRACT	FJ Willert	Barlow							
CONCRETE (MINEGAR) CONTRACT CONCRETE (MINEGAR) CONTRACT CONCRETE (MINEGAR) CONTRACT	FJ Willert FJ Willert	Smith	91911	YES		Operating Eng 15	J	5.0	
CONCRETE (MINEGAR) CONTRACT CONCRETE (MINEGAR) CONTRACT CONCRETE (MINEGAR) CONTRACT CONCRETE (MINEGAR) CONTRACT	FJ Willert		91911 92587	YES No	YES No	Operating Eng 15 Operating Eng 15	J J	6.5	
CONCRETE (MINEGAR) CONTRACT CONCRETE (MINEGAR) CONTRACT CONCRETE (MINEGAR) CONTRACT CONCRETE (MINEGAR) CONTRACT	FJ Willert FJ Willert	Smith						6.5 48.0	
CONCRETE (MINEGAR) CONTRACT CONCRETE (MINEGAR) CONTRACT CONCRETE (MINEGAR) CONTRACT CONCRETE (MINEGAR) CONTRACT	FJ Willert FJ Willert	Smith			No	Operating Eng 15  Apprenticeship Ratio	) Compliance	6.5 48.0 65.5	4
CONCRETE (MINEGAR) CONTRACT CONCRETE (MINEGAR) CONTRACT CONCRETE (MINEGAR) CONTRACT CONCRETE (MINEGAR) CONTRACT	FJ Willert FJ Willert	Smith			No	Operating Eng 15  Apprenticeship Ratio Status	Compliance	6.5 48.0 65.5 Required Minimum Hours by Apprentice:	4  Exempt; no more than 5 OE per da
CONCRETE (MINEGAR) CONTRACT CONCRETE (MINEGAR) CONTRACT CONCRETE (MINEGAR) CONTRACT CONCRETE (MINEGAR) CONTRACT	FJ Willert FJ Willert	Smith			No	Operating Eng 15  Apprenticeship Ratio	Compliance	6.5 48.0 65.5	
CONCRETE (MINEGAR) CONTRACT CONCRETE (MINEGAR) CONTRACT CONCRETE (MINEGAR) CONTRACT CONCRETE (MINEGAR) CONTRACT	FJ Willert FJ Willert	Smith			WILLERT	Operating Eng 15  Apprenticeship Ratio Status (by CRAF	o Compliance	6.5 48.0 65.5 Required Minimum Hours by Apprentice:	Exempt; no more than 5 OE per da
CONCRETE (MINEGAR) CONTRACT CONCRETE (MINEGAR) CONTRACT CONCRETE (MINEGAR) CONTRACT CONCRETE (MINEGAR) CONTRACT	FJ Willert FJ Willert	Smith			No	Apprenticeship Ration (Status (by CRAF)  Apprenticeship Ration (Status (by CRAF))  Apprenticeship Ration (Status (Stat	Compliance T):	6.5 48.0 65.5 Required Minimum Hours by Apprentice: APPRENTICESHIP COMPLIANCE STATUS:	Exempt; no more than 5 OE per da
CONCRETE (MINEGAR) CONTRACT CONCRETE (MINEGAR) CONTRACT CONCRETE (MINEGAR) CONTRACT CONCRETE (MINEGAR) CONTRACT	FJ Willert FJ Willert	Smith			WILLERT	Apprenticeship Ratio (by CRAF	Compliance T):	6.5 48.0 65.5 Required Minimum Hours by Apprentice: APPRENTICESHIP COMPLIANCE STATUS: 8.0	Exempt; no more than 5 OE per do
CONCRETE (MINEGAR) CONTRACT CONCRETE (MINEGAR) CONTRACT CONCRETE (MINEGAR) CONTRACT CONCRETE (MINEGAR) CONTRACT COTALS FOR FJ Willert (Concrete)  CONCRETE (MINEGAR) CONTRACT	FJ Willert FJ Willert FJ Willert PJ Willert	Smith Embleton	92587 92410	No No	FJ WILLERT ON	Apprenticeship Ratio Status (by CRAF  Apprenticeship Ratio Status (by CRAF  Ironworker	o Compliance T):  c Compliance T):	6.5 48.0 65.5 Required Minimum Hours by Apprentice: APPRENTICESHIP COMPLIANCE STATUS: 8.0 Required Minimum Hours by Apprentice: APPRENTICESHIP COMPLIANCE STATUS: 46.0	Exempt; no more than 5 OE per di  Compliant  305  Exempt; no more than 4 Laborers per
CONCRETE (MINEGAR) CONTRACT COTALS FOR FJ Willert (Concrete)  CONCRETE (MINEGAR) CONTRACT CONCRETE (MINEGAR) CONTRACT CONCRETE (MINEGAR) CONTRACT CONCRETE (MINEGAR) CONTRACT	FJ Willert FJ Willert FJ Willert FJ Willert Pacific Steel Grp Pacific Steel Grp	Smith Embleton	92587 92410 92602	No No No	ov ov FJ WILLERT	Apprenticeship Ratio Status (by CRAF  Apprenticeship Ratio Status (by CRAF  Ironworker	D Compliance T):  D Compliance T):	6.5 48.0 65.5 Required Minimum Hours by Apprentice: APPRENTICESHIP COMPLIANCE STATUS: 8.0 Required Minimum Hours by Apprentice: APPRENTICESHIP COMPLIANCE STATUS: 46.0 32.0	Exempt; no more than 5 OE per di  Compliant  305  Exempt; no more than 4 Laborers per
CONCRETE (MINEGAR) CONTRACT	FJ Willert FJ Willert FJ Willert FJ Willert  Pacific Steel Grp Pacific Steel Grp Pacific Steel Grp	Smith Embleton  Alvarez Bond Cerda	92587 92410 92602 92378	No No No No	ox ox ox	Apprenticeship Ratio Status (by CRAF  Apprenticeship Ratio Status (by CRAF  Ironworker Ironworker Ironworker	O Compliance T):  J J J	6.5  48.0  65.5  Required Minimum Hours by Apprentice: APPRENTICESHIP COMPLIANCE STATUS:  8.0  Required Minimum Hours by Apprentice: APPRENTICESHIP COMPLIANCE STATUS: 46.0 32.0 59.5	Exempt; no more than 5 OE per di  Compliant  305  Exempt; no more than 4 Laborers per
CONCRETE (MINEGAR) CONTRACT CONCRETE (MINEGAR) CONTRACT CONCRETE (MINEGAR) CONTRACT CONCRETE (MINEGAR) CONTRACT COTALS FOR FJ Willert (Concrete)  CONCRETE (MINEGAR) CONTRACT	FJ Willert FJ Willert FJ Willert FJ Willert Pacific Steel Grp Pacific Steel Grp	Smith Embleton	92587 92410 92602	No No No	ov ov FJ WILLERT	Apprenticeship Ratio Status (by CRAF  Apprenticeship Ratio Status (by CRAF  Ironworker	D Compliance T):  D Compliance T):	6.5 48.0 65.5 Required Minimum Hours by Apprentice: APPRENTICESHIP COMPLIANCE STATUS: 8.0 Required Minimum Hours by Apprentice: APPRENTICESHIP COMPLIANCE STATUS: 46.0 32.0	Exempt; no more than 5 OE per di  Compliant  305  Exempt; no more than 4 Laborers per
CONCRETE (MINEGAR) CONTRACT	FJ Willert FJ Willert FJ Willert FJ Willert  Pacific Steel Grp	Smith Embleton  Alvarez Bond Cerda Holt Hoover Baylon	92410 92602 92378 85304 85302 90660	No No No No No No	ON O	Apprenticeship Ratio Status (by CRAF  Apprenticeship Ratio Status (by CRAF  Ironworker Ironworker Ironworker Ironworker Ironworker Ironworker Ironworker Ironworker Ironworker	O Compliance T):  Compliance T):  J J J J J J J J J J J J J J J J J J	6.5  48.0  65.5  Required Minimum Hours by Apprentice: APPRENTICESHIP COMPLIANCE STATUS:  8.0  Required Minimum Hours by Apprentice: APPRENTICESHIP COMPLIANCE STATUS: 46.0 32.0 59.5 4.0 22.5 8.0	Exempt; no more than 5 OE per do  Compliant  305  Exempt; no more than 4 Laborers per
CONCRETE (MINEGAR) CONTRACT	FJ Willert FJ Willert FJ Willert FJ Willert  Pacific Steel Grp	Alvarez Bond Cerda Holt Hoover Baylon Rabay	92410 92602 92378 85304 9660 92881	No No No No No No No	ON O	Apprenticeship Ratio Status (by CRAF  Apprenticeship Ratio Status (by CRAF  Ironworker Ironworker Ironworker Ironworker Ironworker Ironworker Ironworker Ironworker	J O Compliance TT): O Compliance TT): J J J J J J J J J J J J J J J J J J J	6.5  48.0  65.5  Required Minimum Hours by Apprentice: APPRENTICESHIP COMPLIANCE STATUS: 8.0  Required Minimum Hours by Apprentice: APPRENTICESHIP COMPLIANCE STATUS: 46.0 32.0 59.5 4.0 22.5 8.00 35.5	Exempt; no more than 5 OE per do  Compliant  305  Exempt; no more than 4 Laborers per
CONCRETE (MINEGAR) CONTRACT	FJ Willert FJ Willert FJ Willert FJ Willert FJ Willert  Pacific Steel Grp	Smith Embleton  Alvarez Bond Cerda Holt Hoover Baylon Rabay Barber	92410 92602 92378 85304 85302 90660 92881 91942	No No No No No No No YES	ox ox ox ox ox ox	Apprenticeship Ratio Status (by CRAF  Apprenticeship Ratio Status (by CRAF  Ironworker	O Compliance T):  Compliance T):  J J J J J J J J J J J J J J J J J J	6.5  48.0  65.5  Required Minimum Hours by Apprentice: APPRENTICESHIP COMPLIANCE STATUS:  8.0  Required Minimum Hours by Apprentice: APPRENTICESHIP COMPLIANCE STATUS:  46.0  32.0  59.5  4.0  22.5  8.0  35.5	Exempt; no more than 5 OE per do  Compliant  305  Exempt; no more than 4 Laborers per
CONCRETE (MINEGAR) CONTRACT	FJ Willert FJ Willert FJ Willert FJ Willert  Pacific Steel Grp	Alvarez Bond Cerda Holt Hoover Baylon Rabay	92410 92602 92378 85304 9660 92881	No No No No No No No	ON O	Apprenticeship Ratio Status (by CRAF  Apprenticeship Ratio Status (by CRAF  Ironworker Ironworker Ironworker Ironworker Ironworker Ironworker Ironworker Ironworker	D Compliance T):  D Compliance T):  J J J J J J J J J J J J J J J J J J	6.5  48.0  65.5  Required Minimum Hours by Apprentice: APPRENTICESHIP COMPLIANCE STATUS: 8.0  Required Minimum Hours by Apprentice: APPRENTICESHIP COMPLIANCE STATUS: 46.0 32.0 59.5 4.0 22.5 8.00 35.5	Exempt; no more than 5 OE per d  Compliant  305  Exempt; no more than 4 Laborers per
CONCRETE (MINEGAR) CONTRACT	Pacific Steel Grp	Alvarez Bond Cerda Holt Hoover Baylon Rabay Barber Carreon Limon Osbum	92410 92602 92378 85304 85302 90660 92881 91942 92020 91911 91941	No No No No No No YES YES YES	NO NO ON O	Apprenticeship Ratio Status (by CRAF  Apprenticeship Ratio Status (by CRAF  Ironworker	Decompliance T):  Compliance T):  J J J J J J J J J J J J J J J J J J	6.5  48.0  65.5  Required Minimum Hours by Apprentice: APPRENTICESHIP COMPLIANCE STATUS:  8.0  Required Minimum Hours by Apprentice: APPRENTICESHIP COMPLIANCE STATUS: 46.0  32.0  59.5  4.0  22.5  8.0  35.5  4.0  4.0  4.0	Exempt; no more than 5 OE per do  Compliant  305  Exempt; no more than 4 Laborers per
CONCRETE (MINEGAR) CONTRACT	FJ Willert FJ Willert FJ Willert FJ Willert FJ Willert  Pacific Steel Grp	Alvarez Bond Cerda Holt Hoover Baylon Rabay Barber Carreon Limon Osbum Begaye	92410 92602 92378 85304 85302 90660 92881 91942 92020 91911 91941 86034	No No No No No No YES YES YES	No N	Apprenticeship Ratic Status (by CRAF  Apprenticeship Ratic Status (by CRAF  Ironworker	O Compliance T):  Compliance T):  J J J J J J J J J J J J J J J J J J	6.5  Required Minimum Hours by Apprentice: APPRENTICESHIP COMPLIANCE STATUS:  8.0  Required Minimum Hours by Apprentice: APPRENTICESHIP COMPLIANCE STATUS: 46.0 32.0 59.5 4.0 59.5 8.0 35.5 4.0 4.0 4.0 4.0 11.0	Exempt; no more than 5 OE per d  Compliant  305  Exempt; no more than 4 Laborers per
CONCRETE (MINEGAR) CONTRACT	Pacific Steel Grp	Alvarez Bond Cerda Holt Hoover Baylon Rabay Barber Carreon Limon Osbum Begaye Meza	92410 92602 92378 85304 85304 92881 91942 92020 91911 91941 86034 92173	No No No No No No YES YES YES YES	No N	Apprenticeship Ratio Status (by CRAF  Apprenticeship Ratio Status (by CRAF  Apprenticeship Ratio Status (by CRAF  Ironworker	Decompliance T):  Compliance T):  J J J J J J J J J J J J J J J J J J	6.5  Required Minimum Hours by Apprentice:  APPRENTICESHIP COMPLIANCE STATUS:  8.0  Required Minimum Hours by Apprentice:  APPRENTICESHIP COMPLIANCE STATUS:  46.0  32.0  59.5  4.0  22.5  8.0  4.0  4.0  11.0  11.5  11.5	Exempt; no more than 5 OE per d  Compliant  305  Exempt; no more than 4 Laborers per
CONCRETE (MINEGAR) CONTRACT	FJ Willert FJ Willert FJ Willert FJ Willert FJ Willert  Pacific Steel Grp	Alvarez Bond Cerda Holt Hoover Baylon Rabay Barber Carreon Limon Osbum Begaye	92410 92602 92378 85304 85302 90660 92881 91942 92020 91911 91941 86034	No No No No No No YES YES YES	No N	Apprenticeship Ratic Status (by CRAF  Apprenticeship Ratic Status (by CRAF  Ironworker	O Compliance TT):  Compliance TT):  J J J J J J J J J J J J J J J J J J	6.5  Required Minimum Hours by Apprentice: APPRENTICESHIP COMPLIANCE STATUS:  8.0  Required Minimum Hours by Apprentice: APPRENTICESHIP COMPLIANCE STATUS: 46.0 32.0 59.5 4.0 59.5 8.0 35.5 4.0 4.0 4.0 4.0 11.0	Exempt; no more than 5 OE per do  Compliant  305  Exempt; no more than 4 Laborers per
CONCRETE (MINEGAR) CONTRACT	FJ Willert FACIFIC Steel Grp	Alvarez Bond Cerda Holt Hoover Baylon Rabay Barber Carreon Limon Osbum Begaye Meza Valles	92410 92602 92378 85302 90660 92881 91942 92020 91911 91941 86034 92173 92154	No No No No No No No YES YES No YES	No N	Apprenticeship Ratio Status (by CRAF  Apprenticeship Ratio Status (by CRAF  Ironworker	O Compliance T):  O Compliance T):  J J J J J J J J J J J J J J J J J J	6.5  48.0  48.0  65.5  Required Minimum Hours by Apprentice: APPRENTICESHIP COMPLIANCE STATUS:  8.0  Required Minimum Hours by Apprentice: APPRENTICESHIP COMPLIANCE STATUS: 46.0  32.0  59.5  4.0  22.5  8.0  35.5  4.0  4.0  11.0  11.5  11.5	Exempt; no more than 5 OE per di  Compliant  305  Exempt; no more than 4 Laborers per

	w	ORKER DATA						Journeyman vs A	pprentice Hours
		Worker's	Zip	Zip Local to SD County ?	Zip Local to SWC?	Work Classification (must match CPR	LEVEL (i.e. "J" = Journeyman; "A" =	JOURNEYMAN HOURS (Straight Time Only for JM:App Ratio Review)	APPRENTICE HOURS
Contractor Name	D (Company)	Last Name	Zip	ſ	SWC?	Work Class)	Apprentice)	261.0	40.3
TOTALS FOR PACIFIC STEEL GROU	r (Concrete)							268.0	40
					즲	Apprenticeship Ratio	Compliance	Required Minimum Hours by Apprentice:	54
					PAC	Status (by CRAF	T):	APPRENTICESHIP COMPLIANCE STATUS:	Not Currently Meeting Minimum State
CONCRETE (MINEGAR) CONTRACT	D&D Concrete	Kaabanui	02110	VEC	No	Cement Mason PERIOD	Ann	APPRENTICESHIP COMPEIANCE STATUS:	Ratio 16.0
CONCRETE (MINEGAR) CONTRACT	D&D Concrete	Kaahanui Andrade	92110 92113	YES YES	No	Cement Mason PERIOD			8.0
CONCRETE (MINEGAR) CONTRACT	D&D Concrete	Boyden	92054	YES	No	Cement Mason Type 1-2		16.0	
CONCRETE (MINEGAR) CONTRACT CONCRETE (MINEGAR) CONTRACT	D&D Concrete D&D Concrete	Burke III Burke 2	91910 91915	YES YES	YES YES	Cement Mason Type 1-2 Cement Mason Type 1-2		16.0 16.0	
CONCRETE (MINEGAR) CONTRACT	D&D Concrete	Celaya	92114	YES	No	Cement Mason Type 1-2		8.0	
CONCRETE (MINEGAR) CONTRACT CONCRETE (MINEGAR) CONTRACT	D&D Concrete D&D Concrete	Nunez Tellez	92081 92083	YES YES	No No	Cement Mason Type 1-2 Cement Mason Type 1-2		8.0 8.0	
CONCRETE (MINEGAR) CONTRACT	D&D Concrete	Celaya	92083	YES	No	Laborer Grp 1	JM	8.0	
CONCRETE (MINEGAR) CONTRACT	D&D Concrete	De La Torre	92115	YES	No	Laborer Grp 1	JM	8.0	
CONCRETE (MINEGAR) CONTRACT	D&D Concrete	Bermudez	92105	YES	No	Laborer Period 1	Арр	612.5	8.0 198.4
TOTALS FOR D&D CONCRETE (Conc	Jiele)							72.0	24
					ETE	Apprenticeship Ratio			
					CRE	Status (by CRAF		Required Minimum Hours by Apprentice:	14
					CONC			APPRENTICESHIP COMPLIANCE STATUS:	Compliant
					Q	Apprenticeship Ratio	Compliance	16.0	8
					D&	(by CRAF	T):	Required Minimum Hours by Apprentice:  APPRENTICESHIP COMPLIANCE STATUS:	Exempt; no more than 4 Laborers per day
CONCRETE (MINEGAR) CONTRACT	Conco Pumping	Hines	92592	No	No	Operating Eng 1	J	APPRENTICESHIP COMPLIANCE STATUS:	Compliant
TOTALS FOR CONCO PUMPING (Con		Tillies	32332	INU	INU	Operating Eng 1		8.0	0.0
(	,				0			8.0	0
					NCO	Apprenticeship Ratio Status	Compliance	Required Minimum Hours by Apprentice:	Exempt; no more than 5 Operators per
					CON	(by CRAF	T):	APPRENTICESHIP COMPLIANCE STATUS:	dav Compliant
CONCRETE (MINEGAR) CONTRACT	Marco Crane	Herd	92027	YES	No	CRANE Op Eng 12	J	8.0	·
CONCRETE (MINEGAR) CONTRACT	Marco Crane	Hill	92071	YES	No	CRANE Op Eng 2	J	3.5	
CONCRETE (MINEGAR) CONTRACT CONCRETE (MINEGAR) CONTRACT	Marco Crane Marco Crane	Jones Wilson	92021 93312	YES No	No No	CRANE Op Eng 2 CRANE Op Eng 2	J	3.5 8.0	
CONCRETE (MINEGAR) CONTRACT	Marco Crane	Billy	92054	YES	No	Iron Worker	Ĵ	8.0	
CONCRETE (MINEGAR) CONTRACT CONCRETE (MINEGAR) CONTRACT	Marco Crane	Lopez	90056	No	No	Iron Worker	J	8.0 8.0	
TOTALS FOR MARCO CRANE (Conci	Marco Crane	Shellman	92835	No	No	Iron Worker	J	47.0	260.8
	0.07							24.0	0
					Щ	Apprenticeship Ratio		Required Minimum Hours by Apprentice:	5
					CRANI	Status (by CRAF			Not Currently Meeting Minimum State
					) C			APPRENTICESHIP COMPLIANCE STATUS:	Ratio
					RCO	Apprenticeship Ratio	Compliance	23.0	0
					MAR	Status		Required Minimum Hours by Apprentice:	Exempt; no more than 5 Operators per day
						(by CRAF	1):	APPRENTICESHIP COMPLIANCE STATUS:	Compliant
WELLNESS AQUATICS INC 2 (BP 08-	2 AGGREGATE PIE	RS)							
WAC Inc 2: BP 08-2 (Agg Piers)	FJ Willert	Medina III	92595	No	No	Op Eng Grp 8	J	14.0	
WAC Inc 2: BP 08-2 (Agg Piers) WAC Inc 2: BP 08-2 (Agg Piers)	FJ Willert FJ Willert	Barlow Smith	92129 91911	YES YES	No YES	Op Eng Period 1 Operating Eng 15	App J	5.0	4.0
WAC Inc 2: BP 08-2 (Agg Piers)		Onnur		No	No	Operating Eng 15			
	FJ Willert	Embleton	92587			Operating Eng 10	J	6.5	
WAC Inc 2: BP 08-2 (Agg Piers)	FJ Willert	Medina	92108	YES	No	Operating Eng 8	J	26.0	
WAC Inc 2: BP 08-2 (Agg Piers) WAC Inc 2: BP 08-2 (Agg Piers)		Medina Brown	92108 92025	YES YES	No No	Operating Eng 8 Operating Eng 8		26.0 16.0	
WAC Inc 2: BP 08-2 (Agg Piers)	FJ Willert FJ Willert FJ Willert FJ Willert	Medina Brown Davenport Geraci	92108 92025 92171 92019	YES YES YES YES	No No No No	Operating Eng 8 Operating Eng 8 Teamster Grp 4 Operating Eng 8	] ] ]	26.0 16.0 8.0 32.0	
WAC Inc 2: BP 08-2 (Agg Piers)	FJ Willert FJ Willert FJ Willert FJ Willert FJ Willert	Medina Brown Davenport	92108 92025 92171	YES YES YES	No No No	Operating Eng 8 Operating Eng 8 Teamster Grp 4	J J	26.0 16.0 8.0 32.0 32.0	-10
WAC Inc 2: BP 08-2 (Agg Piers)	FJ Willert FJ Willert FJ Willert FJ Willert FJ Willert	Medina Brown Davenport Geraci	92108 92025 92171 92019	YES YES YES YES	No No No No	Operating Eng 8 Operating Eng 8 Teamster Grp 4 Operating Eng 8 Operating Eng 8	J J J	26.0 16.0 8.0 32.0 32.0 139.5	4.0
WAC Inc 2: BP 08-2 (Agg Piers)	FJ Willert FJ Willert FJ Willert FJ Willert FJ Willert	Medina Brown Davenport Geraci	92108 92025 92171 92019	YES YES YES YES	No No No No	Operating Eng 8 Operating Eng 8 Teamster Grp 4 Operating Eng 8 Operating Eng 8 Apprenticeship Ratio	J J J J	26.0 16.0 8.0 32.0 32.0 139.5 Required Minimum Hours by Apprentice:	0
WAC Inc 2: BP 08-2 (Agg Piers)	FJ Willert FJ Willert FJ Willert FJ Willert FJ Willert	Medina Brown Davenport Geraci	92108 92025 92171 92019	YES YES YES YES	ERT ON ON ON ON ON ON	Operating Eng 8 Operating Eng 8 Teamster Grp 4 Operating Eng 8 Operating Eng 8 Apprenticeship Ratio	J J J J	26.0 16.0 8.0 32.0 32.0 32.0 Required Minimum Hours by Apprentice: APPRENTICESHIP COMPLIANCE STATUS:	0  Non Apprenticeable (San Diego County)
WAC Inc 2: BP 08-2 (Agg Piers)	FJ Willert FJ Willert FJ Willert FJ Willert FJ Willert	Medina Brown Davenport Geraci	92108 92025 92171 92019	YES YES YES YES	WILERT ON ON ON ON ON	Operating Eng 8 Operating Eng 8 Teamster Grp 4 Operating Eng 8 Operating Eng 8 Operating Eng 8 Apprenticeship Ratic Status (by CRAF	J J J J O Compliance	26.0 16.0 8.0 32.0 32.0 32.0 139.5 Required Minimum Hours by Apprentice: APPRENTICESHIP COMPLIANCE STATUS:	0  Non Apprenticeable (San Diego County)  4
WAC Inc 2: BP 08-2 (Agg Piers)	FJ Willert FJ Willert FJ Willert FJ Willert FJ Willert	Medina Brown Davenport Geraci	92108 92025 92171 92019	YES YES YES YES	ERT ON ON ON ON ON ON	Operating Eng 8 Operating Eng 8 Operating Eng 8 Teamster Grp 4 Operating Eng 8 Operating Eng 8 Apprenticeship Ratia Status (by CRAF Apprenticeship Ratia	J J J J Compliance T):	26.0 16.0 8.0 32.0 32.0 32.0 139.5 Required Minimum Hours by Apprentice: APPRENTICESHIP COMPLIANCE STATUS: 131.5 Required Minimum Hours by Apprentice:	0  Non Apprenticeable (San Diego County)  4  Exempt; no more than 5 Operators per day.
WAC Inc 2: BP 08-2 (Agg Piers) TOTALS FOR FJ WILLERT BP 08-2 (Agg Piers)	FJ Willert FJ Willert FJ Willert FJ Willert FJ Willert FJ Willert Aggregate Piers)	Medina Brown Davenport Geraci Mauris	92108 92025 92171 92019 91905	YES YES YES YES YES	FJ WILERT ON ON ON ON ON	Operating Eng 8 Operating Eng 8 Operating Eng 8 Teamster Grp 4 Operating Eng 8 Operating Eng 8 Apprenticeship Ratic Status (by CRAF Apprenticeship Ratic Status (by CRAF	O Compliance T):	26.0 16.0 8.0 32.0 32.0 32.0 33.0 139.5 Required Minimum Hours by Apprentice: APPRENTICESHIP COMPLIANCE STATUS: 131.5 Required Minimum Hours by Apprentice: APPRENTICESHIP COMPLIANCE STATUS:	0  Non Apprenticeable (Son Diego County)  4  Exempt; no more than 5 Operators per
WAC Inc 2: BP 08-2 (Agg Piers)	FJ Willert FJ Willert FJ Willert FJ Willert FJ Willert	Medina Brown Davenport Geraci	92108 92025 92171 92019	YES YES YES YES	WILERT ON ON ON ON ON	Operating Eng 8 Operating Eng 8 Operating Eng 8 Teamster Grp 4 Operating Eng 8 Operating Eng 8 Apprenticeship Ratia Status (by CRAF Apprenticeship Ratia	J J J J Compliance T):	26.0 16.0 8.0 32.0 32.0 32.0 139.5 Required Minimum Hours by Apprentice: APPRENTICESHIP COMPLIANCE STATUS: 131.5 Required Minimum Hours by Apprentice:	0  Non Apprenticeable (San Diego County)  4  Exempt; no more than 5 Operators per day
WAC Inc 2: BP 08-2 (Agg Piers)  TOTALS FOR FJ WILLERT BP 08-2 (Agg Piers)  WAC Inc 2: BP 08-2 (Agg Piers) WAC Inc 2: BP 08-2 (Agg Piers) WAC Inc 2: BP 08-2 (Agg Piers) WAC Inc 2: BP 08-2 (Agg Piers)	FJ Willert FJ Willert FJ Willert FJ Willert FJ Willert FJ Willert Aggregate Piers)  Hayward Baker Hayward Baker Hayward Baker	Medina Brown Davenport Geraci Mauris	92108 92025 92171 92019 91905 89052 89052 92882	YES YES YES YES YES NO NO NO	ov ov ov ov ov ov ov ov	Operating Eng 8 Operating Eng 8 Operating Eng 8 Teamster Grp 4 Operating Eng 8 Operating Eng 8 Operating Eng 8 Apprenticeship Ratic Status (by CRAF Apprenticeship Ratic Status (by CRAF  Crane Op Eng Grp 10 Operating Eng 8	J J J J O Compliance T):	26.0 16.0 16.0 8.0 32.0 32.0 32.0 33.5 Required Minimum Hours by Apprentice: APPRENTICESHIP COMPLIANCE STATUS: Required Minimum Hours by Apprentice: APPRENTICESHIP COMPLIANCE STATUS: 131.5 134.0 152.0 184.0	0  Non Apprenticeable (San Diego County)  4  Exempt; no more than 5 Operators per day
WAC Inc 2: BP 08-2 (Agg Piers)	FJ Willert FJ Willert FJ Willert FJ Willert FJ Willert FJ Willert ROGREGATE Piers)  Hayward Baker Hayward Baker Hayward Baker Hayward Baker Hayward Baker	Medina Brown Davenport Geraci Mauris Olsen Olsen Uloyd Ricasa	92108 92025 92171 92019 91905 89052 89052 92882 92129	YES YES YES YES YES NO NO NO NO YES	ov ov ov ov ov ov ov ov	Operating Eng 8 Operating Eng 8 Operating Eng 8 Teamster Grp 4 Operating Eng 8 Operating Eng 8 Operating Eng 8 Apprenticeship Ratii Status (by CRAF Apprenticeship Ratii Status (by CRAF Crane Op Eng Grp 1	J J J J Compliance T):	26.0 16.0 8.0 32.0 32.0 32.0 32.0 139.5 Required Minimum Hours by Apprentice: APPRENTICESHIP COMPLIANCE STATUS: Required Minimum Hours by Apprentice: APPRENTICESHIP COMPLIANCE STATUS: 131.5 Required Minimum Hours by Apprentice: 134.0 152.0 280.0	0  Non Apprenticeable (San Diego County)  4  Exempt; no more than 5 Operators per day
WAC Inc 2: BP 08-2 (Agg Piers)  TOTALS FOR FJ WILLERT BP 08-2 (Agg Piers)  WAC Inc 2: BP 08-2 (Agg Piers) WAC Inc 2: BP 08-2 (Agg Piers) WAC Inc 2: BP 08-2 (Agg Piers) WAC Inc 2: BP 08-2 (Agg Piers)	FJ Willert FJ Willert FJ Willert FJ Willert FJ Willert FJ Willert Aggregate Piers)  Hayward Baker Hayward Baker Hayward Baker	Medina Brown Davenport Geraci Mauris	92108 92025 92171 92019 91905 89052 89052 92882	YES YES YES YES YES NO NO NO	ov ov ov ov ov ov ov ov	Operating Eng 8 Operating Eng 8 Operating Eng 8 Teamster Grp 4 Operating Eng 8 Operating Eng 8 Operating Eng 8 Apprenticeship Ratic Status (by CRAF Apprenticeship Ratic Status (by CRAF  Crane Op Eng Grp 10 Operating Eng 8	J J J J O Compliance T):	26.0 16.0 16.0 8.0 32.0 32.0 32.0 33.5 Required Minimum Hours by Apprentice: APPRENTICESHIP COMPLIANCE STATUS: Required Minimum Hours by Apprentice: APPRENTICESHIP COMPLIANCE STATUS: 131.5 134.0 152.0 184.0	0  Non Apprenticeable (San Diego County)  4  Exempt; no more than 5 Operators per day
WAC Inc 2: BP 08-2 (Agg Piers) TOTALS FOR FJ WILLERT BP 08-2 (Agg Piers) WAC Inc 2: BP 08-2 (Agg Piers)	FJ Willert FJ Willert FJ Willert FJ Willert FJ Willert FJ Willert ROGGE Piers)  Hayward Baker	Medina Brown Davenport Geraci Mauris Olsen Olsen Lloyd Ricasa Liera Castro Johnson	92108 92025 92171 92019 91905 89052 89052 92882 92129 92021 92021 92143	YES YES YES YES NO NO NO YES YES YES YES	No No No No No No No No No YES	Operating Eng 8 Operating Eng 8 Operating Eng 8 Teamster Grp 4 Operating Eng 8 Operating Eng 8 Operating Eng 8 Apprenticeship Ratia (by CRAF Apprenticeship Ratia (by CRAF Crane Op Eng Grp 1 Crane Op Eng Grp 1 Operating Eng 8 Crane Op Eng Grp 1 Laborer Grp 2 Laborer Grp 4 Op Eng Pend 6	J J J J J Compliance T):  Compliance T):  App	26.0 16.0 18.0 32.0 32.0 32.0 32.0 32.0 139.5 Required Minimum Hours by Apprentice: APPRENTICESHIP COMPLIANCE STATUS: Required Minimum Hours by Apprentice: APPRENTICESHIP COMPLIANCE STATUS: 131.5 Required Minimum Hours by Apprentice: APPRENTICESHIP COMPLIANCE STATUS: 280.0 16.0 280.0	0  Non Apprenticeable (San Diego County)  4  Exempt; no more than 5 Operators per day
WAC Inc 2: BP 08-2 (Agg Piers) TOTALS FOR FJ WILLERT BP 08-2 (Agg Piers) WAC Inc 2: BP 08-2 (Agg Piers)	FJ Willert FJ Willert FJ Willert FJ Willert FJ Willert FJ Willert Aggregate Piers)  Hayward Baker Hayward Baker Hayward Baker Hayward Baker Hayward Baker Hayward Baker	Medina Brown Davenport Geraci Mauris Olsen Olsen Lloyd Ricasa Liera Castro Johnson Lewis	92108 92025 92171 92019 91905 89052 89052 92882 92129 92021 92021 92143 92021	YES	NO N	Operating Eng 8 Operating Eng 8 Operating Eng 8 Teamster Grp 4 Operating Eng 8 Operating Eng 8 Operating Eng 8 Apprenticeship Ratia Status (by CRAF Apprenticeship Ratia (by CRAF Crane Op Eng Grp 1 Crane Op Eng Grp 1 Laborer Grp 2 Laborer Grp 4 Op Eng Period 6 Operating Eng 1	J J J J O Compliance T):  D Compliance T):  J J J J J J J J J J J J J J J J J J	26.0 16.0 16.0 8.0 32.0 32.0 32.0 139.5 Required Minimum Hours by Apprentice: APPRENTICESHIP COMPLIANCE STATUS: 131.5 Required Minimum Hours by Apprentice: APPRENTICESHIP COMPLIANCE STATUS: 152.0 184.0 280.0 16.0 8.0	O  Non Apprenticeable (San Diego County)  4  Exempt; no more than 5 Operators per day  Compliant
WAC Inc 2: BP 08-2 (Agg Piers) TOTALS FOR FJ WILLERT BP 08-2 (Agg Piers) WAC Inc 2: BP 08-2 (Agg Piers)	FJ Willert FJ Willert FJ Willert FJ Willert FJ Willert FJ Willert Aggregate Piers)  Hayward Baker	Medina Brown Davenport Geraci Mauris  Olsen Olsen Lloyd Ricasa Liera Castro Johnson Lewis Bigelow Amador	92108 92025 92171 92019 91905 89052 89052 92082 92129 92021 92143 92021 92040 91911	YES	No No No No No No No No No YES	Operating Eng 8 Operating Eng 8 Operating Eng 8 Teamster Grp 4 Operating Eng 8 Operating Eng 8 Operating Eng 8 Apprenticeship Ratis (by CRAF Apprenticeship Ratis (by CRAF Crane Op Eng Grp 1 Crane Op Eng Grp 1 Operating Eng 8 Crane Op Eng Grp 1 Laborer Grp 2 Laborer Grp 4 Op Eng Grp 4 Operating Eng 1	J J J J J Compliance T):  Compliance T):  J App J J J J J J J J J J J J J J J J	26.0 16.0 18.0 32.0 32.0 32.0 32.0 32.0 32.0 32.0 32	O  Non Apprenticeable (San Diego County)  4  Exempt; no more than 5 Operators per day  Compliant
WAC Inc 2: BP 08-2 (Agg Piers) TOTALS FOR FJ WILLERT BP 08-2 (Agg Piers) WAC Inc 2: BP 08-2 (Agg Piers)	FJ Willert	Medina Brown Davenport Geraci Mauris  Olsen Olsen Lloyd Ricasa Liera Castro Johnson Lewis Bigelow	92108 92025 92171 92019 91905 89052 89052 92882 92129 92021 92021 92021 92040	YES	NO N	Operating Eng 8 Apprenticeship Rating Status (by CRAF  Apprenticeship Rating Status (by CRAF  Crane Op Eng Grp 1 Crane Op Eng Grp 1 Crane Op Eng Grp 1 Laborer Grp 2 Laborer Grp 2 Laborer Grp 4 Operating Eng 1 Operating Eng 1 Operating Eng 1 Operating Eng 1	J J J J J Compliance T):  Compliance T):  App J J App J J J App	26.0 16.0 18.0 8.0 32.0 32.0 32.0 32.0 39.5 Required Minimum Hours by Apprentice: APPRENTICESHIP COMPLIANCE STATUS: 131.5 Required Minimum Hours by Apprentice: APPRENTICESHIP COMPLIANCE STATUS: 134.0 184.0 280.0 160.0 8.0	O  Non Apprenticeable (San Diego County)  4  Exempt; no more than 5 Operators per day  Compliant

wo	RKER DAT	1					Journeyman vs A	Apprentice Hours
Contractor Name	Worker's Last Name	Zip	Zip Local to SD County ?	Zip Local to SWC?	Work Classification (must match CPR Work Class)	LEVEL (i.e. "J" = Journeyman; "A" = Apprentice)	JOURNEYMAN HOURS  (Straight Time Only for JM:App Ratio Review)	APPRENTICE HOURS
				ER	Apprenticeship Ratio	o Compliance	24.0	0
				BAKER	Status		Required Minimum Hours by Apprentice:	Exempt; no more than 4 Laborers per day
					(by CRAF	·T):	APPRENTICESHIP COMPLIANCE STATUS:	Compliant
				AR	Apprenticeship Ratio	o Compliance	1162.0	374
				HAYWARD	Status		Required Minimum Hours by Apprentice:	Exempt; no more than 5 Operators per
				Ŧ	(by CRAF	T):	APPRENTICESHIP COMPLIANCE STATUS:	Compliant
WELLNESS AQUATICS INC 2 (BP 25-2: Electrical)								
Inc 2: BP 25-2 Electrical Kendrick Excavation	Burkhalter	91950	YES	YES	Operating Eng 8	J	14.5	
TOTALS FOR KENDRICK EXCAVATION (BP 25-2)							14.5	
				S S	A		14.5	0
				KENDRICK	Apprenticeship Ration Status (by CRAF		Required Minimum Hours by Apprentice:	Exempt; no more than 5 Operators per day
				KE	(2) 610 1	,	APPRENTICESHIP COMPLIANCE STATUS:	Compliant

# EXHIBIT 3 PROJECT: NATIONAL CITY-HIGHER EDUCATION COMPLEX APPRENTICESHIP RATIO COMPLAINCE REPORT (CPRs #1 - 5/31/16)

									Journeyman vs A	pprentice Hours
			WOR	KER DAT	TA .					
Contractor N	Name	Worker's Last Name	Last 4 of SS#	Zip	Zip Local to SD County ?	Zip Local to SWC?	Work Classification (must match CPR Work Class)	LEVEL (i.e. "J" = Journeyman; "A" = Apprentice)	(Straight Time Only for JM:App Ratio Review)	APPRENTICE HOURS
BP 05: Site Utilities										
NC-HEC BP 05: Site Utilities	Bali	Oelkers	4909	91709	No	No	Op Eng Grp 8	J	8.0	
TOTALS FOR	BP 05: Site Uti							•	8.0	0.0
									8.0	0
						BALI	Apprenticeship Ratio Comp (by CRAFT):		Required Minimum Hours by Apprentice: APPRENTICESHIP COMPLIANCE	Exempt; no more than 5 Operators per day  Compliant
DD 40 METAL OTUD	0.000/////	NOUL ATIO							STATUS:	Сомунанс
BP 19: METAL STUD NC-HEC BP 19: Metal Studs, Drywall, Insulation	Johnson Finch M		3322	92105	YES	No	Carpenter Drywall Installer Lath App 1	Арр		1.0
NC-HEC BP 19: Metal Studs, Drywall, Insulation	Johnson Finch M	Murgia Valen	2828	92113	YES	No	Carpenter Drywall Installer Lath App 1	Арр		4.0
NC-HEC BP 19: Metal Studs, Drywall, Insulation	Johnson Finch M	Solis Robles	7789	92025	YES	No	Carpenter Drywall Installer Lath App 6	Арр		19.0
NC-HEC BP 19: Metal Studs, Drywall, Insulation	Johnson Finch M	Juaregui	4200	92105	YES	No	Carpenter Drywall Installer Lather	J	19.0	
NC-HEC BP 19: Metal Studs, Drywall, Insulation	Johnson Finch M	Martin	9302	92020	YES	No	Carpenter Drywall Installer Lather	J	225.0	
NC-HEC BP 19: Metal Studs, Drywall, Insulation NC-HEC BP 19: Metal	Johnson Finch M	Williamson	3902	91941	YES	No	Carpenter Drywall Installer Lather	J	49.0	
Studs, Drywall, Insulation	Johnson Finch M		7614	92071	YES	No	Drywall Stocker Scrapper	J	143.0	
TOTALS FOR	BP 19: Metal S	Studs, Dryw	all, Insula	tion (Jo	hnson l	Finch N	(IcClure)		436.0	24.0
						JFM	Apprenticeship Ratio Comp (by CRAFT):		A36.0  Required Minimum Hours by  Apprentice:  APPRENTICESHIP COMPLIANCE  STATUS:	87  Not Currently Meeting Minimum State Ratio
BP 26: PLUMBING C	ONTRACT (Adv	ance Plum	bing)							
NC-HEC BP 26: Plumbing		-	3792	92071	YES	No	Plumber Pipefitter PERIOD 2	Арр		11.0
NC-HEC BP 26: Plumbing	Advance Plumbir	Britza	4520	92071	YES	No	Plumber Pipefitter	J	18.0	
NC-HEC BP 26: Plumbing			3143	91901	YES	No	Plumber Pipefitter	J	12.0	
TOTALS FOR	BP 26: PLUME	BING CONT	RACT (Ad	ivance F	lumbin				30.0	11.0
						ADVANCE PLUMBING	Apprenticeship Ratio Comp (by CRAFT):		30.0  Required Minimum Hours by  Apprentice:	6
						AD\ PLU	(2) 3.0.0.17.		APPRENTICESHIP COMPLIANCE STATUS:	Compliant
BP 27: HVAC										
NC-HEC BP 27: HVAC	Farwest Insulatio	Biggers	4010	91901	YES	No	Asbestos Worker Heat Frost Mech	J	32.0	
	BP 27: HVAC (								32.0	0.0
						ST			32.0 Required Minimum Hours by	0
						FARWEST	Apprenticeship Ratio Comp (by CRAFT):		Apprentice: APPRENTICESHIP COMPLIANCE STATUS:	6 Not Currently Meeting Minimum State Ratio
BP 28: ELECTRICAL										
NC-HEC BP 28: Electrical	Baker Electric	Valerio	7073	92109	YES	No	Elec Inside Wireman	J	128.0	
NC-HEC BP 28: Electrical		Balcone	1412	92070	YES	No	Elec Inside Wireman	J	192.0	
TOTALS FOR	BP 28: ELECT	RICAL (Bak	er Electr	ic)					320.0 320.0	0.0
						KER LEC	Apprenticeship Ratio Comp		Required Minimum Hours by Apprentice:	64

# $\frac{\text{EXHIBIT 3}}{\text{PROJECT: NATIONAL CITY-HIGHER EDUCATION COMPLEX}} \\ \text{APPRENTICESHIP RATIO COMPLAINCE REPORT (CPRs #1 - 5/31/16)} \\$

			WORK	ER DAT	-A				Journeyman vs A	pprentice Hours
Contractor Name	_	orker's La : Name	ast 4 of SS#	Zip	Zip Local to SD County ?	Zip Local to SWC?	Work Classification (must match CPR Work Class)	LEVEL (i.e. "J" = Journeyman; "A" = Apprentice)	JOURNEYMAN HOURS  (Straight Time Only for JM:App Ratio Review)	APPRENTICE HOURS
						B/ E	(0) 0.0.0		APPRENTICESHIP COMPLIANCE STATUS:	Not Currently Meeting Minimum State Ratio
NC-HEC BP 28: Electrical World	<b>d Bridge</b> Quint	tana	5208	92021	YES	No	Elec Sound & Signal Tech	J	2.0	William State Natio
NC-HEC BP 28: Electrical World	<b>d Bridge</b> Steve	enson	5889	91916	YES	No	Elec Sound & Signal Tech	J	33.3	
NC-HEC BP 28: Electrical World	· ·						Elec Sound & Signal Tech	J	16.0	
TOTALS FOR BP 2	26: ELECTRICA	AL (World	d Bridge	)					51.3	
						WORLD BRIDGE	Apprenticeship Ratio Comp (by CRAFT):	oliance Status	51.3 Required Minimum Hours by Apprentice: APPRENTICESHIP COMPLIANCE STATUS:	0  10  Not Currently Meeting Minimum State Ratio
NC-HEC BP 28: Electrical Pyro	Comm Ken		7414	92105	YES	No	Elec Sound & Signal Tech APP 1 - Elec Sound & Signal	J	10.0	
NC-HEC BP 28: Electrical Pyro	Comm Hollm	nan	8944	91910	YES	YES	Tech	Арр		10.
TOTALS FOR BP 2	28: ELECTRICA	L (Pyro	Comm)						10.0	10.
						0 ≥	Assessment and the Boats of	Otata	10.0	11
						PYRO COMM	Apprenticeship Ratio Comp (by CRAFT):	oliance Status	Required Minimum Hours by  Apprentice:  APPRENTICESHIP COMPLIANCE	2
						7.0			APPRENTICESHIP COMPLIANCE STATUS:	Compliant

## PROJECT: ELECTRICAL INFRASTRUCTURE APPRENTICESHIP RATIO COMPLIANCE REPORT (CPRs #1 - 5/31/2016)

			W	ORKER	DATA			Journeyman vs A	pprentice Hours	
Contractor Name	Worker's Last Name	Zip	Zip Local to SD County ?	Zip Local to SWC?	Work Classification (must match CPR Work Class)	LEVEL (i.e. "J" = Journeyman; "A" = Apprentice)	Position Started / Reported When	JOURNEYMAN HOURS (Straight Time Only for JM:App Ratio Review)	APPRENTICE HOURS	
Southern Contracting Company										
Southern Contracting Company	Pelley	92040	YES	No	Inside Wireman	J	Mar-16	453.5		
Southern Contracting Company	Meeker	92545	No	No	Underground Systems Tech 1	J	Mar-16	80.0		
Southern Contracting Company	Gilman	92532	No	No	Underground Systems Tech 1	J	Mar-16	411.0		
Southern Contracting Company	Guzman	92249	No	No	Inside Wireman Period 1	App	Apr-16			323.0
Southern Contracting Company	Lynch	92040	YES	No	Underground Systems Tech 1	J	Apr-16	56.0		
Southern Contracting Company	Godfredsen	92021	YES	No	Inside Wireman	J	Apr-16	11.0		
Southern Contracting Company	Wetton	92071	YES	No	Inside Wireman	J	Apr-16	4.0		
Southern Contracting Company	Gallegos	92065	YES	No	Underground Systems Tech 1	J	May-16	128.0		
Southern Contracting Company	Karpinski	92026	YES	No	Inside Wireman	J	May-16	8.0		
Southern Contracting Company	Conrad	92020	YES	No	Underground Systems Tech 1	J	May-16	16.0		
Southern Contracting Company	Galaviz	92173	YES	YES	Underground Systems Tech 4	J	May-16	16.0		
Southern Contracting Company	Guerrero	92562	No	No	Underground Systems Tech 1	J	May-16	8.0		
Southern Contracting Company	Hollinger	92227	No	No	Inside Wireman	J	May-16	6.0		
Southern Contracting Company	Gallegos	92065	YES	No	Operating Engineer Grp 8	J	May-16	40.0		
								1237.5		323.0
						<u> </u>		1197.5		323
					Annyantiasahin Batia Camalian	on Ctatus /b		Required Minimum Hours by	240	
					Apprenticeship Ratio Complian		ELECTRICIAN	Apprentice:	240	
						CRAFT):		APPRENTICESHIP COMPLIANCE	Meeting 1:5 State	_
								STATUS:	Minimum Ratio	

# EXHIBIT 4: LABOR COMPLIANCE DOCUMENT TRACKING LOGS

### **Projects:**

- Wellness Aquatics Increment 1 & 2 (Balfour Beatty)
- National City-Higher Education Center (Sundt)
- Electrical Infrastructure



### **Southwestern College CBA & Labor Compliance Tracking Log / Compliance Report Project: Wellness Aquatics Increment 1\_Site Setup BP 02-1**

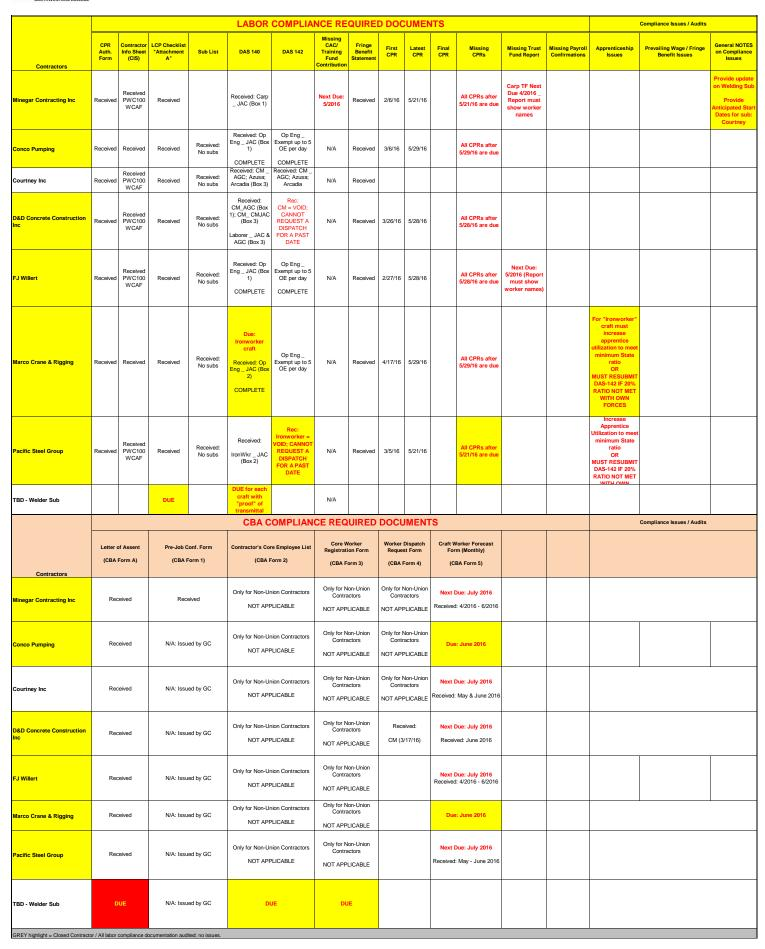
				LABOR (	COMPLIA	ANCE R	EQUIRE	ED DO	CUME	NTS					
Contractors	CPR Auth. Form	Contractor Info Sheet (CIS)	LCP Checklist "Attachment A"	Sub List	DAS 140	DAS 142	Fringe Benefit Statement	First CPR	Latest CPR	Final CPR	Missing CPRs	Missing Trust Fund Report			
Alcorn Fence	Received	Received	Received	Received: No subs	Received: Lab_JAC (Box 1) w/proof	Received: Lab_JAC w/proof	Received	9/26/15	4/16/16		All CPRs after 4/16/16 are due				
		CBA COMPLIANCE REQUIRED DOCUMENTS  Core Worker Dispatch Craft Worker Forecast Form Fringe Benefit													
Contractors		of Assent Form A)	Pre-Job C	onf. Form		ee List	Core Worker Registratio n Form	Worker I Reques (CBA F	t Form	(	ker Forecast Form Monthly) 3A Form 5)	Fringe Benefit Package Eval Form (CBA Form 6)			
Alcorn Fence	Rec	eived	Rece	eived	N/A: All w registered with	orkers are n the Union TF	N/A: All workers are registered with the Union TF	Workford over 3 cor			5/2016 - 5/2016 /2016 & 7/2016	NOT APPLICABLE on this contract			
		GRI	EY highlight = Cl	osed Contractor	/ All labor con	npliance docui	mentation au	dited; no is	sues.						
			WHITE hig	hlight = Contrac	tor file current	y being reviev	wed for file cl	oseout							
Updated: 6/10/16				YELLOW highlig	ht = Active Co	ntractor / Miss	sing Docs								



# Southwestern College CBA & Labor Compliance Tracking Log / Compliance Report Project: Wellness Aquatic Complex\_Increment 1&2 - Earthwork BP 03-1

				LABOR C	OMPLIA	ANCE RI	EQUIRE	D DO	CUME	NTS					
Contractors	CPR Auth. Form	Contractor Info Sheet (CIS)	LCP Checklist "Attachment A"	Sub List	DAS 140	DAS 142	Fringe Benefit Statement	First CPR	Latest CPR	Final CPR	Missing CPRs	Missing Trust Fund Report			
FJ Willert	Received	See Pre Job Info Sheet	Received	Received: Panorama Corp; Day & Night Sweeping	Received: Lab _ JATC; Local 89 San Diego (Box 1); Op Eng _ JATC (Box 1) w/ proof	Taking exemption up to 4 bodies (Laborer) & 5 bodies (Op Eng)	Received	11/14/15	5/14/16		All CPRs after 5/14/16 are due				
Day & Night Power Sweeping	Received	Received	Received	Received:	Received: Teamsters _ JAC (Box 3)	Not Apprenticeabl e	Received	2/14/16	3/6/16	3/6/16	None Missing	None Missing			
Panorama Corp.			DUE PRIOR TO START OF WORK		DUE PRIOR TO START OF WORK										
		CBA COMPLIANCE REQUIRED DOCUMENTS													
	Letter o	of Assent	Pre-Job C	onf. Form		or's Core yee List	Core Worker Registratio n Form	Worker I Reques			ker Forecast Form (Monthly)				
Contractors	(CBA	Form A)	(CBA F	Form 1)	(CBA I	Form 2)	(CBA Form 3)	(CBA F	Form 4)	(CI	BA Form 5)				
FJ Willert	Rec	eived	Rece	eived		Non-Union actors	Only for Non-Union Contractors	Receive	d / Union on File (2)		Due: July 2016				
					NOT APF	PLICABLE	NOT APPLICABL E	response	on riie (2)	Rec: 3	3/2016 - 6/2016				
Day & Night Power Sweeping	Received N/A: Issued			ed by GC	Received: Sir	napati Sanaloa	Received (S.Salanoa; Teamster) w/ proof that Form was transmitted to Union	N	/A	R	ec: 2/2016				
Panorama Corp.	Rec	eived	N/A: Issu	ed by GC											
		GR	EY highlight = Cl	osed Contractor	/ All labor con	npliance docur	nentation au	dited; no is	sues.			1			
				hlight = Contract				oseout							

Updated: 6/10/16





# Southwestern College CBA & Labor Compliance Tracking Log / Compliance Report Project: Weliness Aquatic Complex\_Increment 1 – 05-1 UG Wet Utilities

				LAE	OR CO	MPLIAN	CE REQUI	RED DO	CUM	ENTS			
Contractors	CPR Auth. Form	Contractor Info Sheet (CIS)	LCP Checklist "Attachment A"	Sub List	DAS 140	DAS 142	Missing CAC/ Training Fund Contribution	Fringe Benefit Statement	First CPR	Latest CPR	Final CPR	Missing CPRs	Missing Trust Fund Report
Interpipe	Received	See PWC100 in lieu	Received	Received: ABC; Oldcastle Precast; Penhall; FJ Willart	Rec: Plumb _JAC & ABC (Box 2); Op Eng _JAC & AGC (Box 2); Laborer JAC & AGC (Box 2) COMPLETE	Rec: Plumb _ JAC (w/1 day notice) As of CPR 5/10/16: - Plumbers = meeting minimum ratio - Laborers = have not utilized - Op Eng = Not over 5 JM per day	Due <u>PROOF</u> of 4/2016 payment Due: May 2016	Received	11/24/15	5/31/16		All CPRs after 5/31/16 are due	May 2016 (all reports / proof) DUE: ABC-CCC: 4/16 proof AGC VSPF VAC/Sick: 4/16 proof HDL Medical: 4/16 proof Pension: Proof of 2/16 & 3/16 payment; 4/16 Report & Proof SoCA PIPE (App): 4/16 proof Op Eng TFR: 4/16 proof
ABC Construction Co		See PWC100 in lieu	Due PRIOR TO start of work		Due PRIOR TO start of work for each craft with "proof" of transmittal		N/A: Paid to Trusts						
Bob's Crane	Received	Received	Received	Received: No Subs	Received: Op Eng _ JAC (Box 1)	JAC (COMPLET E)	N/A: Paid to Trusts	Received	3/26/16	3/26/16	3/26/16	None Missing	None Missing
Oldcastle Precast	Received	Received PWC100 in lieu	Received	Received: No Subs	Received: Lab _ JAC (Box 1)	Lab _ JAC (2/12/16 Dispatch	N/A: Paid to Trusts	Received	1/30/16	4/9/16	4/9/16	None Missing	None Missing
F.J. Willert Contracting	Received	See PWC100 in lieu	Received	Received: No Subs	Rec: Op Eng _ JAC (Box 1) w/proof	OpEng: Exempt up to 5 bodies per day	N/A: Paid to Trusts	Received	12/5/15	12/19/15	12/19/15	None Missing	None Missing
				CE			E REQUIR	ED DO	CUME	NTS			
Contractors		of Assent Form A)		conf. Form	Emplo	tor's Core yee List Form 2)		Core Worker Registratio n Form (CBA Form 3)	Reque	Dispatch st Form Form 4)	(	ker Forecast Form (Monthly) BA Form 5)	PWC-100 Form
Interpipe	Rec	eived	Rec	eived		/elch; Sunico; dwin		3 Core workers are exempt; all other workers require registration with Local Unions	- Op E 12/8/15 (I Hutch Appr - Pluml 4/12/16 12/8/15 (Non- Macdh	eived ng JM: Non-Core: eson); entice  per App: w/Proof with proof -Core: ubhain; lngram)		Due: June 2016 Received: 4/16 - 5/16	Received
ABC Construction Co	Red	eived	N/A: Issu	ed by GC	Conti	Non-Union ractors PLICABLE		Only for Non-Union Contractor s NOT APPLICAB					Received
Bob's Crane	Red	eived	N/A: Issu	ed by GC	NOT API	Non-Union ractors PLICABLE			- Op E 3/21/16 (I A. Rob	eived ing JM: Non-Core: bins; M. lys)	Reco	eived: 3/2016	
Oldcastle Precast	Rec	eived	N/A: Issu	ed by GC	Senteno; Lu Jesis G Only for I Contr	o: Patrick uis Banuelos; Gutierrez  Non-Union ractors PLICABLE		Laborers Only for Non-Union Contractor	Receive	ed "N/A"		i: 2/2016 (4/16 not submitted)	Received
F.J. Willert Contracting	Rec	eived	N/A: Issu	ed by GC	Only for I Contr	Non-Union ractors		Only for Non-Union Contractor s					See CIS in lieu
HIGHLIGHT KEY													

GREY highlight = Closed Contractor / All labor compliance documentation audited; no issues.

WHITE highlight = Contractor file currently being reviewed for file closeout

YELLOW highlight = Active Contractor / Missing Docs



## Southwestern College CBA & Labor Compliance Tracking Log / Compliance Report Project: Wellness Aquatic Complex\_Increment 1 - 07-1 UG Electrical

					LABOR C	OMPLIA	ANCE R	EQUIRE	D DO	CUME	NTS				Compliance Issues / Audits	
Contractors		CPR Auth. Form	Contractor Info Sheet (CIS)	LCP Checklist "Attachment A"	Sub List	DAS 140	DAS 142	Fringe Benefit Statement	First CPR	Latest CPR	Final CPR	Missing CPRs	Missing Trust Fund Report	Apprenticeship Issues	Prevailing Wage / Fringe Benefit Issues	General NOTES on Compliance Issues
Neal Electric	1	Received	Received PWC100 Work Class Form in lieu of CIS	Received	Received: Select Electric	Rec: Elec _ JATC (Box 1)	Inadequate with No Date to Report on form (contractor attests to intent to meet ratio with own forces)	Received	11/8/15	5/22/16		All CPRs after 5/22/16 are due	Next Due: 5/2016	Must meet Statemandated 20% apprenticeship utilization ratio or submit DAS-142 to ALL JACs in County area		
Select Electric Inc	F	Received	Received	Received	Received: No subs	Received: Elec & Sound Comm_JAC (Box 1) w/proof	Received: Elec & Sound Comm w/proof	Received	1/31/16	5/29/16		All CPRs after 5/29/16 are due				
					CBA CC	OMPLIAN	NCE RE	QUIRE	DOC	UMEN	TS				Compliance Issues / Audits	
			f Assent	Pre-Job C		Contract Employ	or's Core yee List	Core Worker Registratio n Form	Worker I Reques			ker Forecast Form Monthly)				
Contractors		(CBA F	-orin A)	(CBA F	-orm i)	(CBA F	Form 2)	(CBA Form 3)	(CBA F	Form 4)	(CI	BA Form 5)				
Neal Electric		Rec	eived	Rece	eived	Only for N Contr NOT APF	actors	Rec: Dustin W.; Samuel V.; Richard M.				:: June 2016 : 11/2015 - 5/2016				
Select Electric Inc		Rec	eived	N/A: Issu	ed by GC		lon-Union actors PLICABLE	Only for Non-Union Contractors NOT APPLICAB LE			Due	: June 2016				

GREY highlight = Closed Contractor / All labor compliance documentation audited; no issues.

WHITE highlight = Contractor file currently being reviewed for file closeout

RED highlight = Severely delindquent documentation/ Docs previously requested & not submitted by contractor

YELLOW highlight = Active Contractor / Missing Docs

Updated: 5/25/16



Southwestern College
CBA & Labor Compliance Tracking Log / Compliance Report
Project: Wellness Aquatic Complex\_Increment 2 - 23-2 Plumbing, Gas, Sewer, Water. Drains

				LAE	OR CO	MPLIAN	CE REC	UIRE	DOC	UMEN	ITS				Compliance Issues / Audits	
Contractors	CPR Auth. Form	Contractor Info Sheet (CIS)	LCP Checklist "Attachment A"	Sub List	DAS 140	DAS 142	Fringe Benefit Statement	First CPR	Latest CPR	Final CPR	Missing CPRs	Missing Trust Fund Report	Missing Payroll Confirmations	Apprenticeship Issues	Prevailing Wage / Fringe Benefit Issues	General NOTES on Compliance Issues
Contractors					Received:											
Interpipe (GC)	Received	See PWC100 in lieu	DUE PRIOR TO START OF WORK	Due upon start of work	Op Eng _ AGC (Box 1); Plumber _ ABC (Box 1)		Received	5/24/16	5/31/16			Next Due: 5/2016				
Tri-County Insulation	Due upon start of work	Due upon start of work	DUE PRIOR TO START OF WORK	Due upon start of work	DUE PRIOR TO START OF WORK		Due upon start of work	Due upon start of work								
Farwest (Job #24832)	Received	Received	Received	Received: No Subs (5/18/16)	Non Apprenticeabl e (Fire Stopping)	Non Apprenticeabl e (Fire Stopping)										
				CI	BA COM			Compliance Issues / Audits								
	Letter	CBA COMPLIANCE REQUIRED DOCUMENTS  Core Contractor's Core Employee List n Form  Craft Worker Dispatch Regulest Form (Monthly)  Craft Worker Forecast Form (Monthly)														
Contractors	(CBA	Form A)	(CBA I	Form 1)	(CBA I	Form 2)	(CBA Form 3)	(CBA F	form 4)	(CE	BA Form 5)					
Interpipe (GC)	Red	eived	Rec	eived				Received JM 5/16/10 JM 5/20/10 JM 5/24/1 Plumber J J. Juare Plumber J	5; Plumber 6; Plumber 6 K. Kriel; M 5/23/16 z-Flores;							
Tri-County Insulation		RIOR TO OF WORK	N/A: Issu	ed by GC												
Farwest (Job #24832)	Red	eived	N/A: Issu	ed by GC	- Tony Ande	eived: rson; - Daniel rrera									,	,
GREY highlight = Closed Contract	or / All labor	compliance di	ocumentation aud	ited; no issues.			•	•				•				
WHITE highlight = Contractor file	currently bein	g reviewed fo	r file closeout													
YELLOW highlight = Active Contr	actor / Missin	g Docs														

Updated: 6/10/16



# Southwestern College CBA & Labor Compliance Tracking Log / Compliance Report Project: Wellness Aquatics-Increment 2 – BP 25-2 (Electrical)

					LABO	R COM	PLIANCE	REQ	JIRED	DOC	JMENTS					Compliance Issues / Audits
Contractors	CPR Auth. Form	Contractor Info Sheet (CIS)	LCP Checklist "Attachment A"	Sub List	DAS 140	DAS 142	Fringe Benefit Statement	First CPR	Latest CPR	Final CPR	Missing CPRs	Non-Perf. Payrolls	First Trust Fund Report	Latest Trustee Report	Missing Trust Fund Report	General NOTES on Compliance Issues
Morrow Meadows (GC)	Due upon start of work	Due upon start of work	DUE PRIOR TO START OF WORK	Due upon start of work	Received: Elec _ IBEW JAC (Box 1)		Due upon start of work	Due upon start of work								Provide anticipated start date for sub: Electro Specialty
Electro Specialty	Due upon start of work	Due upon start of work	DUE PRIOR TO START OF WORK	Due upon start of work	DUE PRIOR TO START OF WORK		Due upon start of work	Due upon start of work								
Kendrick Excavation	Received (Audrey Kendrick)	Received	Received	Received: No Subs (5/12/16)	Rec: Op Eng _AGC (Box 3); Op Eng _ JAC (Box 3)	Rec: Op Eng _ AGC Op Eng JAC (24 hour notice) = void	Received	5/14/16	6/4/16				Op Eng: 5/2016	Op Eng: 5/2016		
					СВА	COMPL	IANCE F	REQUI	RED [	ocui	MENTS					Compliance Issues / Audits
		of Assent	Pre-Job C			tor's Core yee List	Core Worker Registration Form	Worker	Dispatch st Form		ker Forecast Form (Monthly)					
Contractors	(CBA	Form A)	(CBA F	form 1)	(CBA I	Form 2)	(CBA Form 3)	(CBA F	form 4)	(C	BA Form 5)					
Morrow Meadows(GC)	Red	ceived	Reci	eived						Due	e: June 2016					
Electro Specialty		R TO START WORK	N/A: Issu	ed by GC												
Kendrick Excavation	Red	ceived	N/A: Issu	ed by GC		Eng Local 12 Burkhalter)	Received: Op Eng Local 12 (William Burkhalter)				Due: July 2016 d: May/June 2016					
GREY highlight = Closed Contracto				; no issues.												
WHITE highlight = Contractor file co	urrently being	reviewed for t	file closeout													
YELLOW highlight = Active Contract	tor / Missing	Docs														

Updated: 6/6/16



# Southwestern Community College District CBA & Labor Compliance Tracking Log / Compliance Report Project: National City HEC Bldg 2 (1516-2010R) \_ BP 5 - Site Utilities

			Info Sheet   "Attachment   Sub List   DAS 140   DAS 142   Benefit   CPR   CP													
Contractors	CPR Auth. Form	Contractor Info Sheet (CIS)	"Attachment	Sub List	DAS 140	DAS 142	Benefit						Fund	Trustee		Missing Payroll Confirmations
Bali Construction	Received: Brett Ackerman	Received	Received	Submit "revised" sublist each quarter (Next	Carp _ JATC (Box 1) w/Proof  CM _ L500 (Box 1) w/Proof  Lab _ JATC (Box 1) w/Proof  OpEng _ JATC (Box 1)	Due if not meeting minimum ratio without own forces	Received	4/9/16	5/14/16				Op Eng: 4/2016 Full			
		CBA COMPLIANCE REQUIRED DOCUMENTS  Contractor's Core Core Worker Dispatch Craft Worker Expenses Form Fringe Benefit														
Contractors					Emplo	yee List	Worker Registratio	Reque	st Form	(	(Monthly)				Package Eval Form	
Bali Construction	Rec	eived	Rec	sived		rorkers are h the Union TF	N/A: All workers are registered with the Union TF	registere	orkers are d with the n TF		Next Due: July 2016 d: 4/2016 - 6/2016				NOT APPLICABLE on this contract	
HIGHLIGHT KEY																
				GRE	/ highlight = Clo	osed Contractor	/ All labor cor	mpliance do	cumentatio	n audited; n	no issues.					
					WHITE hig	hlight = Contra	ctor file currer	itly being re	viewed for fi	le closeout						

Updated: 6/2/16



# Southwestern Community College District CBA & Labor Compliance Tracking Log / Compliance Report Project: National City HEC Bldg 2 (1516-2010R) \_ BP 7 - Landscape

				LAB	OR CO	MPLIAN	CE REC	QUIRE	D DOC	CUME	NTS			
Contractors	CPR Auth. Form	Contractor Info Sheet (CIS)	LCP Checklist "Attachment A"	Sub List	DAS 140	DAS 142	Fringe Benefit Statement	First CPR	Latest CPR	Final CPR	Missing CPRs	Missing Trust Fund Report	Missing Payroll Confirmations	
Pierre Landscape	Received: Mirian Valdespin 0	Received	Received	Received 3/23/16: No Subs	Received  Labor _ JAC (Box 1) w/Proof  Pipefitter _ JATC Duarte (Rox 1)	Received  Labor _ JAC (Dispatch Date: 8/1/16)  PipeFtr _ JAC (Dispatch Date: 8/1/16)	Received				All CPRs are due	Next Due: 6/2016 Report must show worker names		
				CE	SA COM	PLIANCI	E REQU	JIRED	DOC	JMEN	ΓS			
Contractors  Letter of Assent  Pre-Job Conf. Form  Contractor's Core Employee List  Contractor's Core Employee List  Registratio  Core Worker Registratio  Request Form  (Monthly)  Fringe Benefit  Package Eval  Form														
(CBA Form A) (CBA Form 1) (CBA Form 2) n Form (CBA Form 4) (CBA Form 5) (CBA Form 6)														
Pierre Landscape	Rec	eived	Rece	eived		Non-Union ractors	Only for Non-Union Contractors		Non-Union actors	Receive	d May/June 2016	NOT APPLICABLE		
r terro Euridoapo					NOT APF	PLICABLE	NOT APPLICAB LE	NOT APF	PLICABLE	Work to	o Resume 2017	on this contract		
HIGHLIGHT KEY														
			GREY hid	ghlight = Closed	Contractor / All	labor complian	ce document	ation audite	ed; no issue	s.				
				WHITE highlight		•								
						Active Contract								

Updated: 6/2/16



## Southwestern Community College District CBA & Labor Compliance Tracking Log / Compliance Report Project: National City HEC Bldg 2 (1516-2010R) \_ BP 19 - Metal Studs, Drywall, Insulation

Contractors	CPR Contractor LCP Checklist Charles Country C														Compliance Issues / Audits	
	CPR Auth. Form	Contractor Info Sheet (CIS)	LCP Checklist "Attachment A"	Sub List	DAS 140	DAS 142	Fringe Benefit Statement	First CPR	Latest CPR	Final CPR	Missing CPRs	Missing Trust Fund Report	Missing Payroll Confirmations	Apprenticeship Issues	Prevailing Wage / Fringe Benefit Issues	General NOTES on Compliance Issues
Johnson Finch McClure (JFM Job# 16-198)	DUE	Received	Received	Received (4/5/16)	Received: DWILath_ Carp JATC (Box 1) w/Froof Plasterer_ Carp JATC "Mretain Dr. (Box 1) w/Froof Plasterer_ So CA Plasterer_ So CA Plasterer_ So CA Plasterer_ JATC "Firestone Bivd" (Box 1) w/Proof Plast Tender Pemena JAC (Box 2) w/Froof Insulation_ Insulation_ Insulation_ Insulation_ Insulation JAC On Fremont Ave (Box 1) w/Proof		Received: - DW Lath - Insultn Install - Plast Tender - Plaster - Stocker/Scr p	4/24/16	5/29/16		All CPRs after 5/29/16 are due	Due for each month of work (full report, must show worker names): 4/2016 Next Due: 5/2016				
CMS Interior Inc	Received	Received	Received	Received: No Subs (5/10/16)	Received: Carp _ Carp JAC (Box 1) w/Proof		Received					Due for each month of work				
Commercial Scaffold		Received	Due Prior to Start of Work	Received: No Subs (5/9/16)	Received: Scaffold _ Carp (Box 1) w/Proof											
Mowery Thomason		Received	Received							Due for each month of work						
Contractors	Contractors CBA COMPLIANCE REQUIRED DOCUMENTS														Compliance Issues / Audits	
	Letter of Assent (CBA Form 4) (CBA Form 5) (CBA Form 6)  Letter of Assent (CBA Form 6) (CBA Form 6)															
Johnson Finch McClure (JFM Job# 16-198)	N/A: All workers are Received: Carp App North McClure  Received: Received: Carp App North McClure  Received: Mark Diversion of 1st Pay 5/07/16 & North Diversio															
CMS Interior Inc	prior Inc Received															
Commercial Scaffold	Due Prior to Start of Work N/A									NOT APPLICABLE on this contract						
Mowery Thomason	Received N/A							NOT APPLICABLE on this contract								
HIGHLIGHT KEY																
			GREY highlight =	Closed Contracto	or / All labor con	npliance docum	nentation audit	ed; no issue	es.							
			WHITE	highlight = Contra				eout								
				YELLOW highli	ght = Active Co	ntractor / Missi	ng Docs									

Updated: 5/25/16



#### **Southwestern Community College District** CBA & Labor Compliance Tracking Log / Compliance Report Project: National City HEC Bldg 2 (1516-2010R) \_ BP 26 - Plumbing

				LABOR C	OMPLIA	ANCE R	EQUIRI	D DO	CUME	NTS				Compliance Issues / Audits	
Contractors	CPR Auth. Form	Contractor Info Sheet (CIS)	LCP Checklist "Attachment A"	Sub List	DAS 140	DAS 142	Fringe Benefit Statement	First CPR	Latest CPR	Final CPR	Missing CPRs	Missing Trust Fund Report	Apprenticeship Issues	Prevailing Wage / Fringe Benefit Issues	General NOTES Compliance Issues
Advance Plumbing	Received: Diana Robertson; Vicki Francis	Received	Received	Received 3/15/16: Farwest	Received: Plumbing _ JAC 'Federal Blvd' (Box 1) Op Eng _ JAC Local 501 (Box 3); AGC _ (Box 3); Local 12 (Box 3) W/Proof	DUE IF NOT MEETING MINIMUM RATIO W/ OWN FORCES Received: Plumbing _ VOID w/o Date to Report	Received: OE & PIPE	3/23/16	5/25/16		All CPRs after 5/25/16 are due				GC to provide estimated start date for sub: Farwest
Farwest Insulation	Received: Fernando Siordia	Received	Received	Received: No Subs (5/18/16)	Received: Insulator _ Local 5 (Box 1)	SCOPE = "Fire Stopping" is not apprenticeable						Due for each month of work			
		CBA COMPLIANCE REQUIRED DOCUMENTS											Compliance Issues / Audits		
Contractors	Contractors	Letter of Assent Pre-Job Conf. Form		Contractor's Core Employee List		Core Worker Registratio	Worker Reques			ker Forecast Form (Monthly)	Fringe Benefit Package Eval Form				
	(CBA Form	Form A)	(CBA F	Form 1)	(CBA F	Form 2)	n Form	(CBA Form 4)		(C	BA Form 5)	(CBA Form 6)			
	Bos	eived	Boo	eived	Op Eng: M CORE WO	ust provide RKER LIST	Op Eng: Must provide CORE	provide Worker Dispatch Forms Next Due:  July 2016 NOT		NOT APPLICABLE					
Advance Plumbing	Rec	eiveu	PLUMBERS = NA: All workers are registered with the Union TF  WORKER REGISTRA UNIONERS = NA: All workers are registered with the		3/2016 - 6/2016	on this contract									
Camurat In audation	Pos	eived	N	/A	Received: F (Firestop Tec (Firesti		Only for Non-Union Contractors	Only for N				NOT APPLICABLE			
Farwest Insulation	Rec	eiveu	N	<i>i</i> A	Only for N		NOT APPLICABL F	NOT APP	PLICABLE			on this contract			

HIGHLIGHT KEY

GREY highlight = Closed Contractor / All labor compliance documentation audited; no issues.

WHITE highlight - Contractor Fix effort compliance documentation at WHITE highlight - Contractor file currently being reviewed for file closeout YELLOW highlight - Active Contractor / Missing Docs

Updated: 6/2/16



# Southwestern Community College District CBA & Labor Compliance Tracking Log / Compliance Report Project: National City HEC Bldg 2 (1516-2010R) \_ BP 27 - HVAC

				LABOR C	OMPLIA	ANCE R	EQUIRE	ED DO	CUME	NTS					
Contractors	CPR Auth. Form	Contractor Info Sheet (CIS)	LCP Checklist "Attachment A"	Sub List	DAS 140	DAS 142	Fringe Benefit Statement	First CPR	Latest CPR	Final CPR	Missing CPRs	Missing Trust Fund Report			
Gonadotoro				- · ·	Received										
Jackson & Blanc	Received: Jeanette Altig	Received	Received	Received 3/20/16: Balance America; Albireo Energy; Farwest; Climatec	Plumber PF _ L 230 (Box 1) w/Proof Sheetmtl_ L 206 (Box 1) w/Proof		Received				All CPRs are due	Next Due: 5/2016 Full Report must show worker names			
Albiero Energy (Legal: Electronic Control Systems)		Received	Due Prior to Start of Work		Due Prior to Start of Work										
Baker Electric (sub to Climatec)			Due Prior to Start of Work		Due Prior to Start of Work										
Balance America			Due Prior to Start of Work		Due Prior to Start of Work										
Climatec Alerton DDC Controls	Received: Roberta Naranjo	Received	Received	Received: Baker Electric (5/4/16)	Received: Sound Sig Tech _ Elec JATC (Box 3); Sound Sig Tech _ WECA (Box 3); Sound Sig Tech _ ABC (Box 3)										
Farwest Insulation	Received: Fernando Siordia	Received	Received	Received: No Subs (5/18/16)	Received: Insulator _ Local 5 (Box 1)		Received: Fire Sfty Misc Seal; Heat & Frost Insulator	5/22/16	5/22/16		All CPRs after 5/22/16 are due	Next Due: 5/2016 Full Report must show worker names			
				CBA CC	OMPLIA	NCE RE	QUIRE	DOC	UMEN	ITS					
Contractors  Letter of Assent Pre-Job Conf. Form Contractor's Core Employee List Contractor's Core Employee List Request Form (CBA Form 4) (CBA Form 5)  Contractor's Core Employee List Request Form (CBA Form 5)  Core Worker Dispatch Request Form (Monthly) Fringe Benefit Package Eval Form (CBA Form 5)															
Jackson & Blanc	(CBA Form A) (CBA Form 1) (CBA Form 2) n Form (CBA Form 4) (CBA Form 5) (CBA Form 6)  N/A: All workers are workers and workers are workers and workers are workers														
Albiero Energy (Legal: Electronic Control Systems)	Due Prior	r to Start of /ork		/A	registered with	n the Union TF	registered	over 3 cor	re workers			on this contract  NOT APPLICABLE on this contract			
Balance America	Red	ceived	N	/A								NOT APPLICABLE on this contract			
Climatec Alerton DDC Controls	Red	ceived	N	/A		ride CORE ER LIST	Must provide CORE	WOR	orovide RKER ATCH			NOT APPLICABLE on this contract			
Farwest Insulation	Red	ceived	N	/A		orkers are n the Union TF	N/A: All workers are registered	N/A: All w registered Unio	d with the		Due: July 2016 I: May & June 2016	NOT APPLICABLE on this contract			
HIGHLIGHT KEY			ODEV bi-ti-tr	Closed Coates	r / All lot	onlianaa d		and no i							
				Closed Contracto highlight = Contra					98.						
				YELLOW highligh	ght = Active Co	ntractor / Missi	ng Docs								



## Southwestern Community College District CBA & Labor Compliance Tracking Log / Compliance Report Project: National City HEC Bidg 2 (1516-2010R) \_ BP 28 - Electrical

			LAB	OR CO	MPLIA	NCE R	EQUIF	RED [	ooci	JMEN	ITS			Compliance Issues / Audits	
Contractors	CPR Auth. Form	Contractor Info Sheet (CIS)	LCP Checklist "Attachment A"	Sub List	DAS 140	DAS 142	Fringe Benefit Statement	First CPR	Latest CPR	Final CPR	Missing CPRs	Missing Trust Fund Report	Apprenticeship Issues	Prevailing Wage / Fringe Benefit Issues	General NOTES on Compliance Issues
Baker Electric	Received: Wayne Rogers; Joe Romer	Received	Received	Latest Received: 5/23/16 World Bridge; Pyro Comm; Simplex; Audio Assoc; Advantage Backhoes	Received: Inside Wire _ Elec JATC (Box 1) w/Proof		Received	#2 4/3/16	5/22/16		CPR #1 must be re-submitted All CPRs after 5/22/16 are due	Due: 4/2016 Full Report must show worker names Next Due: 5/2016		Daily reports show Darren Valerio worked 8 hours each on 3/24 & 3/25 and you have that payroll listed as non- performance	
Audio Associates	Due	Received	Due Prior to Start of Work	Received: 4/21/16 No Subs	Due Prior to Start of Work		Due	Due							
Pyro Comm	Received: Margarita Nikolova Hristeva	Received	Received	Received: 4/1/16 No Subs	Received: IBEW _ JAC (Box 1) w/ Proof	Received: IBEW _ JAC = VOID w/o Date App to Report	Received	4/3/16	5/15/16		All CPRs after 5/15/16 are due				As of CPR 5/15/16: Meeting minimum apprentice ratio (DAS-142 not required)
Simplex Grinnell	Due upon start of work	Due upon start of work	Due Prior to Start of Work	Due upon start of work	Due Prior to Start of Work		Due upon start of work	Due upon start of work							
World Bridge	Received: Shari McKune	Received	Received	Received 4/4/16: No Subs	Received  Elec S&Sig _ SD Elec JATC (Box 3) w/Proof  Elec S&Sig _ WECA (Box 3) w/Proof  Elec S&Sig _ ABC (Box 3) w/Proof  COMPLETE	Received  Elec S&Sig _ SD Elec JATC w/Proof  WECA w/Proof  ABC w/Proof  ALL = Dispatch Date: 5/9/16	Received	4/17/16	5/29/16		All CPRs after 5/29/16 are due	Next Due: 5/2016	As of CPR 5/8/16: Journeyman hours = 44 (8 apprentice hours required)		
			CE	A COM	PLIAN	CE RE	QUIRE	D DO	CUN	/ENT	'S			Compliance Issues / Audits	
Contractors		of Assent Form A)		Conf. Form	Emplo	tor's Core yee List Form 2)	Core Worker Registratio n Form	Worker I Reques (CBA F			ker Forecast Form (Monthly) BA Form 5)	Fringe Benefit Package Eval Form (CBA Form 6)			
Baker Electric	Rec	eived	Rec	eived	N/A: All w registered with	vorkers are h the Union TF	N/A: All workers are registered with the Union TF		ce not yet re workers	Rec:	3/2016 - 7/2016	NOT APPLICABLE on this contract			
Audio Associates		to Start of ork	N	/A	N/A: All w registered with	vorkers are h the Union TF	N/A: All workers are registered with the Union TF	registere	orkers are d with the n TF	Du	e: June 2016	NOT APPLICABLE on this contract			
Pyro Comm	Rec	eived	N	/A	N/A: All w registered with	vorkers are h the Union TF	N/A: All workers are registered with the Union TF		orkers are d with the on TF	Rec:	4/2016 - 6/2016	NOT APPLICABLE on this contract			
		to Start of ork	N	/A						Due:	June/July 2016	NOT APPLICABLE on this contract			
Simplex Grinnell	"				_		Received								
Simplex Grinnell  World Bridge  HIGHLIGHT KEY		eived	N	/A	Raul C Danie	eived: Quintana el Islas Stevenson	(IBEW Local 569): Raul Quintana Daniel Islas Selden Stevenson	Rece Brando	eived: on Day	Rec:	4/2016 - 7/2016	NOT APPLICABLE on this contract			

GREY highlight = Closed Contractor / All labor compliance documentation audited; no issues.

WHITE highlight = Contractor file currently being reviewed for file closeout

YELLOW highlight = Active Contractor / Missing Docs

Updated: 6/6/16



# Southwestern College CBA & Labor Compliance Tracking Log / Compliance Report Project: Electrical Infrastructure Project Bid 1516-2012R

Contractors  Form (CIS)  Attachment A* (CIS)  Received: No Subs Subs Subs Subs Subs Subs Subs Subs					LABOR	COMPL	IANCE F	REQUIRE	D DOO	CUME	NTS			Compliance Issues	/ Audits
Southern Contracting Com Received Recei			Info Sheet		Sub List	DAS 140	DAS 142				Final CPR				General NOTES on Compliance
Letter of Assent (CBA Form A)  Contractors  Contractor's Core Employee List (CBA Form 3)  Contractors  N/A: Only due for non-Union Contractor's Contractor's Core Employee List (CBA Form 4)  Contractors  N/A: Only due for non-Union Contractor's Core Employee List (CBA Form 4)  N/A: Only due for non-Union Contractor's Core Employee List (CBA Form 4)  N/A: Only due for non-Union Contractor's Core Employee List Request Form (Monthly)  (CBA Form 5)  Received: Proof that for non-Union Contractor's Core Employee List Request Form (Monthly)  Received: Proof that for non-Union Contractor's Core Employee List Request Form (Monthly)  Received: Proof that for non-Union Contractor's Core Employee List Request Form (Monthly)  Received: Proof that for non-Union Contractor's Core Employee List Request Form (Monthly)  Received: Proof that for non-Union Contractor's Core Employee List Request Form (Monthly)  Received: Proof that for non-Union Contractor's Core Employee List Request Form (Monthly)  Received: Proof that for non-Union Contractor's Core Employee List Request Form (Monthly)  Received: Proof that for non-Union Contractor's Core Employee List Request Form (Monthly)  Received: Proof that for non-Union Contractor's Core Employee List Request Form (Monthly)  Received: Proof that for non-Union Contractor's Core Employee List Request Form (Monthly)  Received: Proof that for non-Union Contractor's Core Employee List Request Form (Monthly)  Received: Proof that for non-Union Contractor's Core Employee List Request Form (Monthly)  Received: Proof that for non-Union Core Employee List Received: Proof tha	Southern Contracting Com	Received	Received	Received		Elec _ JATC	4/24/16 = meeting minimum ratio  Received: Elec _ JATC = MISSING DATE TO	Received	3/6/16	5/29/16			Reports must show worker		CPRs must identify 'operating engineer' by work classification, per agreement made at Step 2 grievance meeting.
Letter of Assent (CBA Form A) (CBA Form 1) (CBA Form 2) (CBA Form 3) (CBA Form 5) (CBA Form 5)  Contractors  Received Received Received NA: Only due for non-Union Contractors					CBA C	OMPLIA	NCE RE	QUIRED	DOC	JMEN.	TS			Compliance Issues	/ Audits
Southern Contracting Com  Received Received Received Received N/A: Only due for non-Union Contractors N/A: Only due for non-Union Contractors Search Contractors Received: Proof that for non-Union Contractors Search Contractor Search Contractors Search Contractor Search Contr	Contractors					Emplo	yee List	Registration Form	Reques	st Form	(	Monthly)			
		Rec	ceived	Rece	sived			for non-Union	Op Eng (A Backhoe) r	. Gallegos - egistered in	Received:	May & June 2016			
SREY highlight = Closed Contractor / All labor compliance documentation audited; no issues.	GREY highlight = Closed Contractor	/ All labor co	ompliance doc	umentation audite	d; no issues.	ı		ı			1				

YELLOW highlight = Active Contractor / Missing Docs

Updated: 6/7/16

### End of Report